# EVRAZ GROUP S.A.

# Morgan Stanley Global Basic Materials Conference

19-21 February 2008



- This document does not constitute or form part of and should not be construed as, an offer to sell or issue or the solicitation of an offer to buy or acquire securities of Evraz Group S.A. (Evraz) or any of its subsidiaries in any jurisdiction or an inducement to enter into investment activity. No part of this document, nor the fact of its distribution, should form the basis of, or be relied on in connection with, any contract or commitment or investment decision whatsoever. No representation, warranty or undertaking, express or implied, is made as to, and no reliance should be placed on, the fairness, accuracy, completeness or correctness of the information or the opinions contained herein. None of Evraz or any of its affiliates, advisors or representatives shall have any liability whatsoever (in negligence or otherwise) for any loss howsoever arising from any use of this document or its contents or otherwise arising in connection with the document.
- This communication is only being distributed to and is only directed at (i) persons who are outside the United Kingdom or (ii) investment professionals falling within Article 19(5) of the Financial Services and Markets Act 2000 (Financial Promotion) Order 2005 (the "Order") or (iii) high net worth companies, and other persons to whom it may lawfully be communicated, falling within Article 49(2)(a) to (d) of the Order (all such persons together being referred to as "relevant persons"). Any person who is not a relevant person should not act or rely on this document or any of its contents.
- This document contains "forward-looking statements", which include all statements other than statements of historical facts, including, without limitation, any statements preceded by, followed by or that include the words "targets", "believes", "expects", "aims", "intends", "will", "may", "anticipates", "would", "could" or similar expressions or the negative thereof. Such forward-looking statements involve known and unknown risks, uncertainties and other important factors beyond Evraz's control that could cause the actual results, performance or achievements of Evraz to be materially different from future results, performance or achievements expressed or implied by such forward-looking, including, among others, the achievement of anticipated levels of profitability, growth, cost and synergy of recent acquisitions, the impact of competitive pricing, the ability to obtain necessary regulatory approvals and licenses, the impact of developments in the Russian economic, political and legal environment, volatility in stock markets or in the price of our shares or GDRs, financial risk management and the impact of general business and global economic conditions.
- Such forward-looking statements are based on numerous assumptions regarding Evraz's present and future business strategies and the environment in which Evraz Group S.A. will operate in the future. By their nature, forward-looking statements involve risks and uncertainties because they relate to events and depend on circumstances that may or may not occur in the future. These forward-looking statements speak only as at the date as of which they are made, and Evraz expressly disclaims any obligation or undertaking to disseminate any updates or revisions to any forward-looking statements contained herein to reflect any change in Evraz's expectations with regard thereto or any change in events, conditions or circumstances on which any such statements are based.
- Neither Evraz, nor any of its agents, employees or advisors intends or has any duty or obligation to supplement, amend, update or revise any of the forward-looking statements contained in this document.

The information contained in this document is provided as at the date of this document and is subject to change without notice.



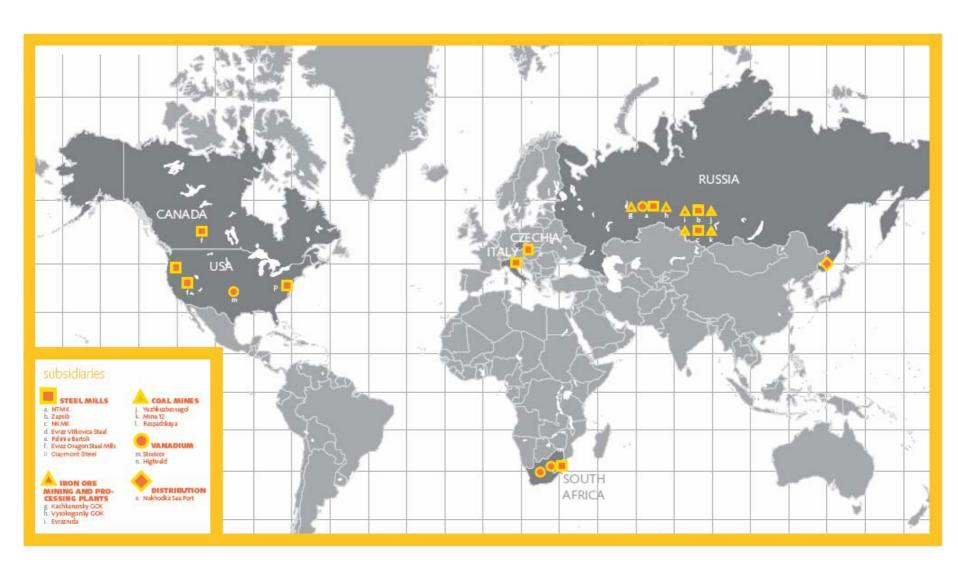
## Evraz Strategy

- Advance long product leadership in Russia and CIS
- Expand presence in international plate markets
- Enhance cost leadership position
- Complete vertical integration and competitive mining platform
- Achieve world leadership in vanadium business





## **Evraz Group's Main Locations**



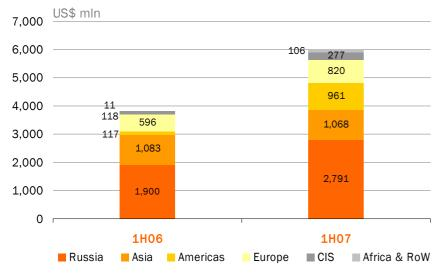




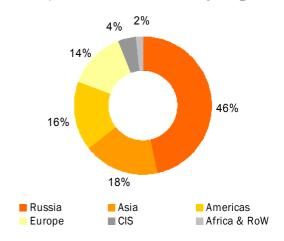
## **Strengthening Position in Attractive Markets**

- 1H07 revenues increased by 57% to US\$ 6,023 mln
- Total 1H07 shipments almost flat at 8.466 mln tonnes
- 1H07 EBITDA grew by 87% h-o-h to US\$ 2,050 mln with EBITDA margin advanced to 34%; FY2006 EBITDA was US\$2,652 mln and EBITDA margin of 32%.
- Russia remains key market with revenue up 47% and volumes increasing by 16%
- Average price for steel products grew by 51% to US\$629/t
   with a mix shift in favour of higher margin products
- Share of semi-finished products sales fell from 37% to 23% with volumes decreasing by 27%

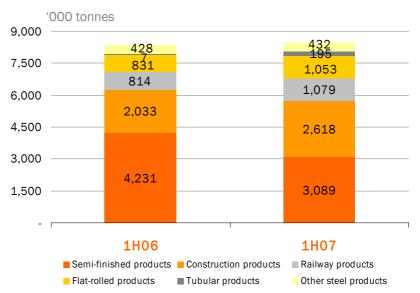
#### 1H07 Revenues by Region



#### Composition of Revenue by Region



#### 1H07 Steel Product Sales Volumes



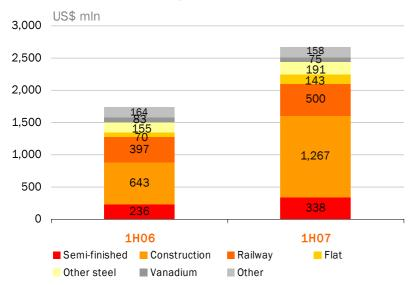




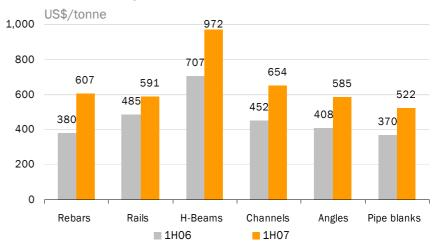
## **Steel: Yielding on Russian Demand Growth**

- Russian steel revenue grew by 53% fuelled by domestic construction boom and strong pricing
- Steel sales volumes increased by 16% to 3.8 mln tonnes and selling price averaged 637\$/tonne
- Russian construction sales: almost double revenues on the back of 32% increase in sales volumes
- Railway products: revenues grew by 26% with sales volumes increasing by 5%
- Flat products revenue jumped by 105%

#### 1H07 Segment Revenues: Russia



#### Key Products Prices in Russia



#### 1H07 Russian Steel Sales Volumes





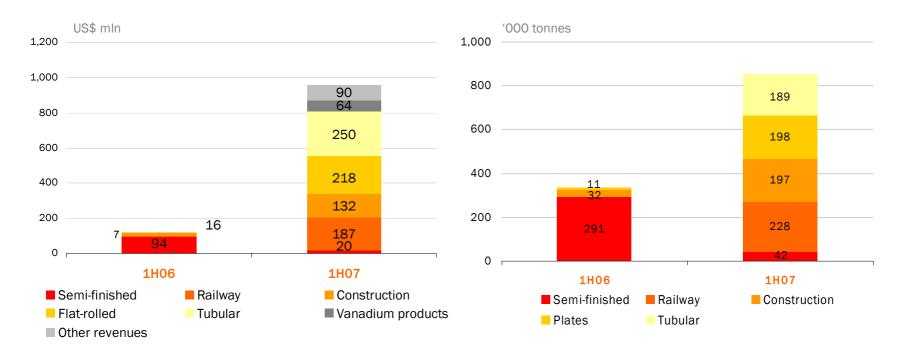


## **Steel: North America**

- Sales jumped from US\$117 mln to US\$961 mln on Evraz OSM and Stratcor acquisition
- Total steel sales increased by 156% to 854 thousand tonnes of higher margin products
- 1H07 Evraz OSM revenues totalled US\$828 mln with EBITDA of US\$108 mln

1H07 N. America Revenues

1H07 N. America Steel Sales Volumes



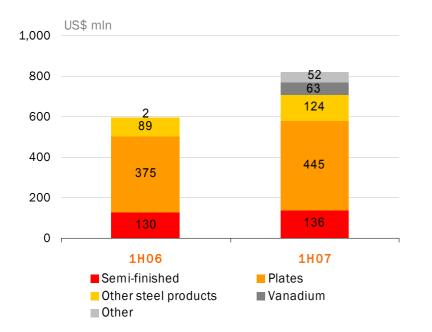




## **Steel: Europe**

- Sales grew by 38% to US\$820 mln on the back of strong pricing environment and contribution from vanadium products sales
- Average slab and plate sales prices were up 41% and 32% respectively
- 1H07 EBITDA of Palini e Bertoli and Evraz Vitkovice Steel amounted to US\$60 mln and US\$99 mln respectively

1H07 European Steel Revenues



1H07 European Steel Sales Volumes



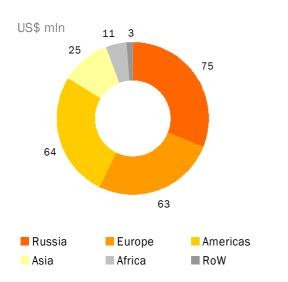




## **Vanadium: Leveraging Market Exposure**

- Vanadium business contributed US\$241 mln to revenues compared with US\$83 mln in 1H06
- Vanadium slag volumes increased to 5.5 thousand tonnes\* and vanadium products volumes totalled 4.2 thousand tonnes\* due to Stratcor and Highveld consolidation
- Russian vanadium slag sales volumes increased by 9% to 4.7 thousand tonnes\*
- 1H07 Stratcor revenue totalled US\$98 mln with total sales of 2.7 thousand tonnes\* of vanadium products

#### 1H07 Vanadium Revenues by Region



#### Vanadium Market Price\*\*



<sup>\*\*</sup> Per tonne of Vanadium in Ferro-vanadium products at major European destinations



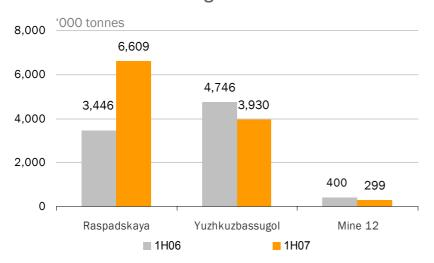
<sup>\*</sup> Metric tonnes of vanadium equivalent



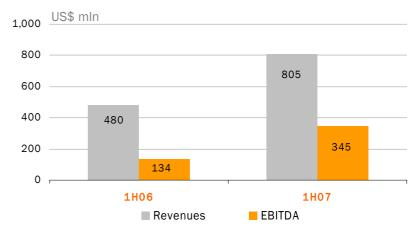
## **Mining: Hedging Steel Production Costs**

- EBITDA increased by 157% to US\$345 mln on 53% price growth
- Iron ore self-coverage of 84%
- 10.8 mln tonnes of raw metallurgical coal produced by affiliates covered\* 83% of steel production needs in 1H07
- Significant hidden value of Yuzhkuzbassugol to be unlocked through major turnaround

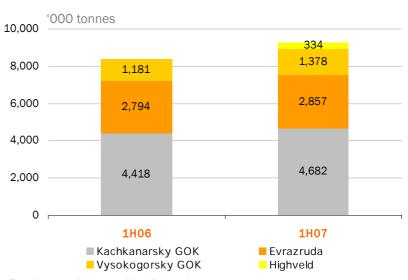
#### 1H07 Coking Coal Production



#### Mining Segment Performance



#### 1H07 Iron Ore Production



<sup>\*</sup>Self-coverage is calculated as a sum of coking coal production by Mine 12, YuKU and Raspadskaya pro-rated by Evraz's respective ownership (all in coal concentrate equivalent), divided by group's total coking coal consumption excluding coal used in production of coke products for sale

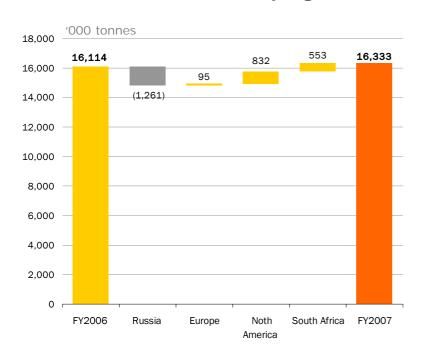




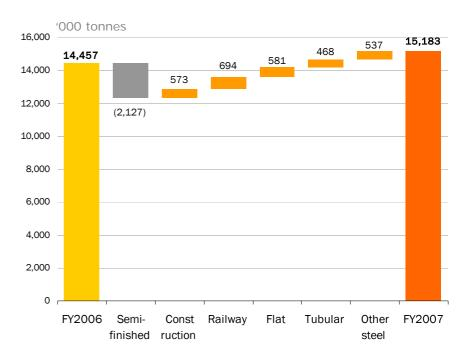
## **2007 Operational Results**

- Production grew from 16.1 mln tonnes to 16.3 mln tonnes
  - Crude steel production declined in Russia due to maintenance work at Zapsib and open hearth furnaces closure
  - Decline was offset by contribution from North American and South African steel mills
- A major shift in product mix from semis to higher value-added products

#### **Crude Steel Production by Regions**



#### **Production by Products**



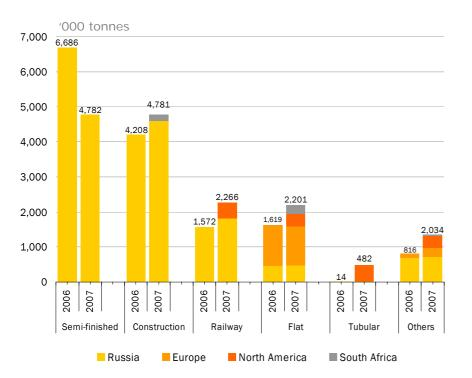




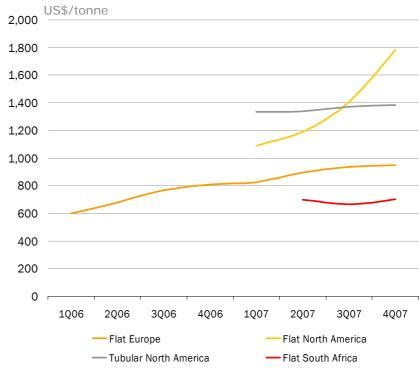
## **Operational Results by Regions, 2006-2007**

- Change in overall product mix due to acquisitions in North America and South Africa in 2007
- Continuing upward trend for Evraz's steel products prices in the world steel markets over the past two years

#### **Product Mix**



#### Selling Prices for Evraz's Products

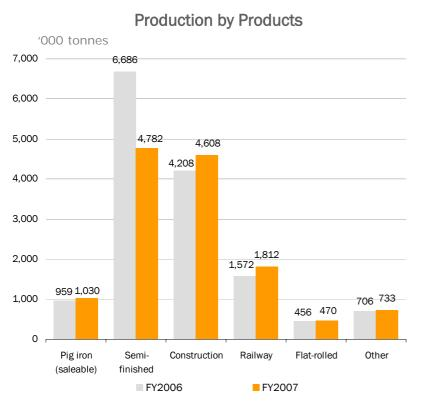


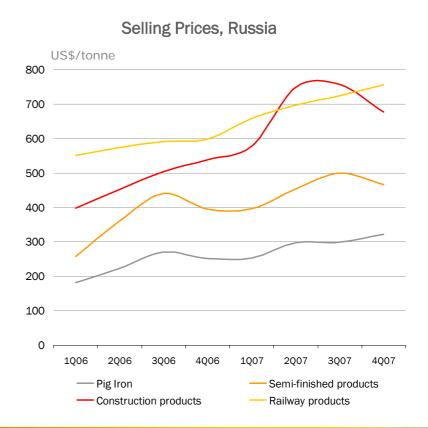




## 2007 Operational Results — Russia

- Decrease of semis production by 29% in 2007 vs. 2006
- Higher volumes of construction, railway and flat-rolled products at the expense of semis due to:
  - Global shift in Company's policy to production of higher value-added products
  - Great demand and solid pricing for these products in Russia
- In 2007, construction products led the way in terms of production and price growth





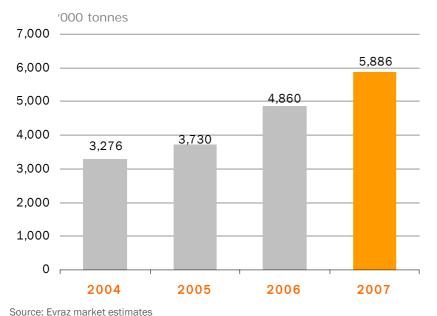




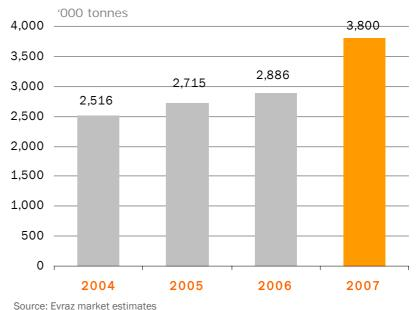
### 2007 Construction Steel Market in Russia

- Russian and CIS steel consumption per capita remains below global benchmarks
- Rebar market increased by 30% in 2006 and by 23% in 2007
- Sections market grew by 32% in 2007 due to increased investments in industrial and infrastructure constructions with strong demand for H-beams and channels, Evraz leadership products
- Steel usage in construction is expected to increase from 75 kg per m<sup>2</sup> to 93 kg per m<sup>2</sup> due to higher volumes of monolithic buildings

#### Rebar Market in Russia



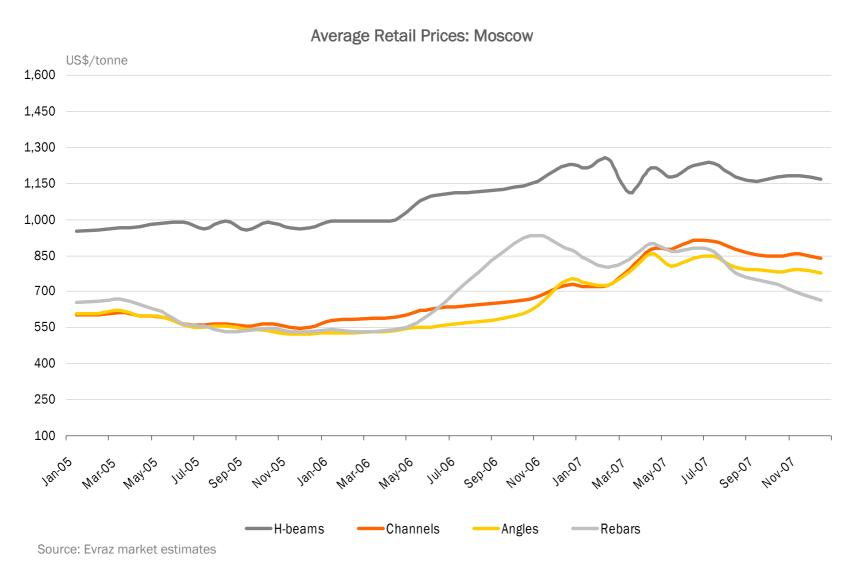
#### Sections Market in Russia



Source: Evraz market estimates



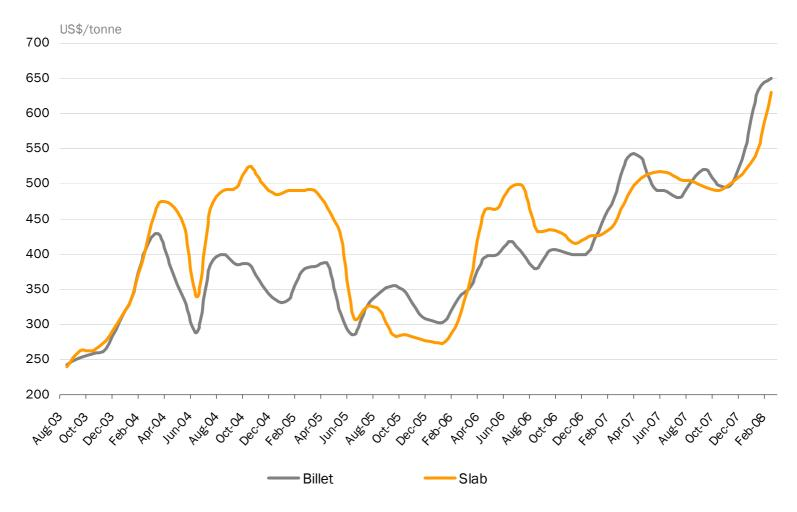
## **Strong Pricing Environment to Continue**







## Semi-products prices are set to grow



<sup>\*</sup>Prices has shown on Far East FOB basis except Jan-Jul 07 (Black Sea FOB)





## Ukraine: Diversifying into One of the Lowest Cost Producing Regions

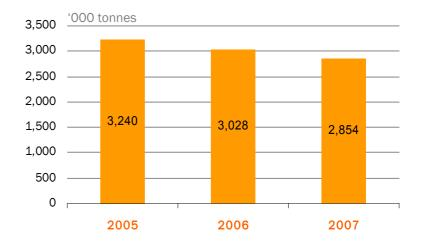
In December 2007 an agreement was signed to acquire a number of assets in Ukraine, i.e.:

- Integrated steel mill Dnepropetrovsky Metal Works
  - o 3 blast furnaces, 3 oxygen converters, 3 rolling mills
  - Crude steel annual production 1.3 mln tonnes
  - 2007 sales of 1.4 mln tonnes of products
- Sukhaya Balka iron ore mining and processing complex
  - 2 underground iron ore mines with 2007 production of 2.85 mln tonnes of iron ore and 107 mln tonnes of reserves.
- 3 coking plants (Bagleykoks, Dneprkoks, Dneprodzerzhinsk Coke Chemical Plant)
  - total annual capacity of 3.52 mln tonnes of metallurgical coke
  - 2007 production of 1.9 mln tonnes of coke

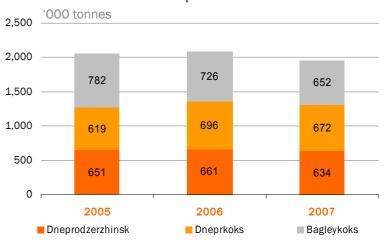
#### **Dnepropetrovsky Metal Works Sales Mix**



#### Sukhaya Balka iron ore sales







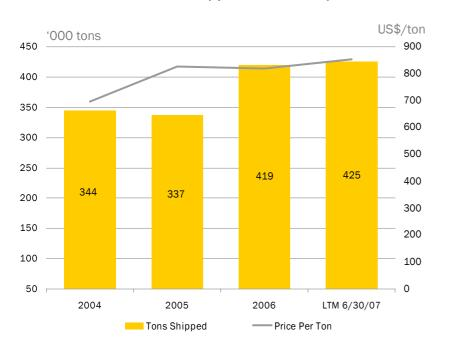




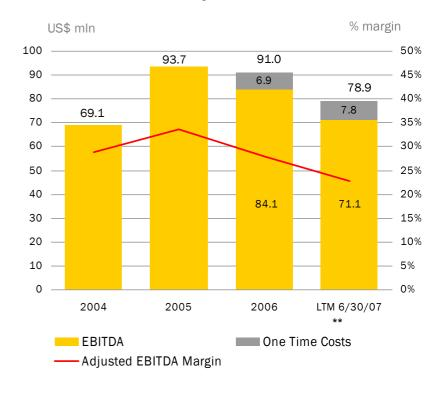
## **Claymont Steel**

- In January 2008 Evraz successfully completed tender offer for shares of Claymont Steel for total value of \$565 mln
- Leading producer of custom steel plate on the East Cost of the USA
- 500,000 short tons\* of finished plate capacity per year
- LTM 6/30/07 revenue and EBITDA of US\$ 345.2 mln and US\$ 78.9 mln respectively

#### Historical Tons Shipped and Sales per Ton



#### Historical Adjusted EBITDA



<sup>\*</sup> One time costs include sponsor fees, CITIC settlement and non-cash compensation.



<sup>\*</sup> Short ton equals to 907.2 kg

# +7 495 232-1370 IR@evraz.com

www.evraz.com