

Russian Miner – Global Player

Tav Morgan
Deputy Chairman of the Management Board

Merrill Lynch Global Metals, Mining & Steel Conference

May 12, 2005

Disclaimer



The information contained herein has been prepared using information available to MMC Norilsk Nickel at the time of preparation of the presentation. External or other factors may have impacted on the business of MMC Norilsk Nickel and the content of this presentation, since its preparation. In addition all relevant information about MMC Norilsk Nickel may not be included in this presentation. No representation or warranty, express or implied, is made as to the accuracy, completeness or reliability of the information.

Any forward looking information herein has been prepared on the basis of a number of assumptions which may prove to be incorrect. Forward looking statements, by the nature, involve risk and uncertainty and MMC Norilsk Nickel cautions that actual results may differ materially from those expressed or implied in such statements. Reference should be made to the most recent Annual Report for a description of the major risk factors.

Nothing herein should be construed as either an offer to sell or a solicitation of an offer to buy or sell securities in any jurisdiction.



- Norilsk Nickel's standing amongst global miners and Russian companies
- Norilsk Nickel's strengths, current initiatives and corporate developments

Playing a key role in Russia and globally



Strong contributor to the Russian economy

- Pillar of economy and leading exporter
 - Over half a percent of country's GDP
 - Over 3.2% of exports
- One of Russia's most attractive blue chips
 - Russia's largest market cap resource company outside oil & gas sector
 - High corporate credit rating according to S&P and Moody's

Major player in global mining and metals

- Major vertically integrated metal producer
 - Largest producer of mined Ni and Pd
 - Top 10 producer of Pt, Cu
 - Russia's largest Au producer
- Norilsk mines represent one of the world's most economically attractive ore resources
- Strong exposure to growth in an emerging market economy

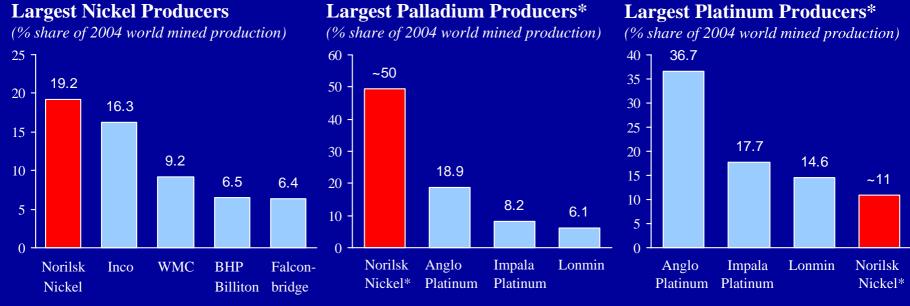
Selected Financials*	2002	2003	1H 2004
Sales	3,094	5,196	3,286
Operating Profit Operating Profit Margin	809	1,516	1,193
	26%	29%	36%
Headline Earnings	315	885	889
Headline Earnings Margin	10%	17%	27%

Δ

^{*} Results have been included from the date of acquisition in the cases of CJSC "Polyus" acquired on 1 November 2002, Stillwater Mining Company on 30 June 2003, OJSC "Lenzoloto" and OJSC "Matrosov Mine" in April 2004 Source: Company financials

Leading producer of base and precious metals

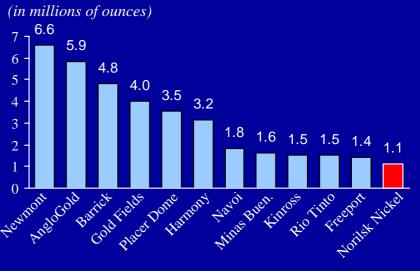




Largest Copper Producers

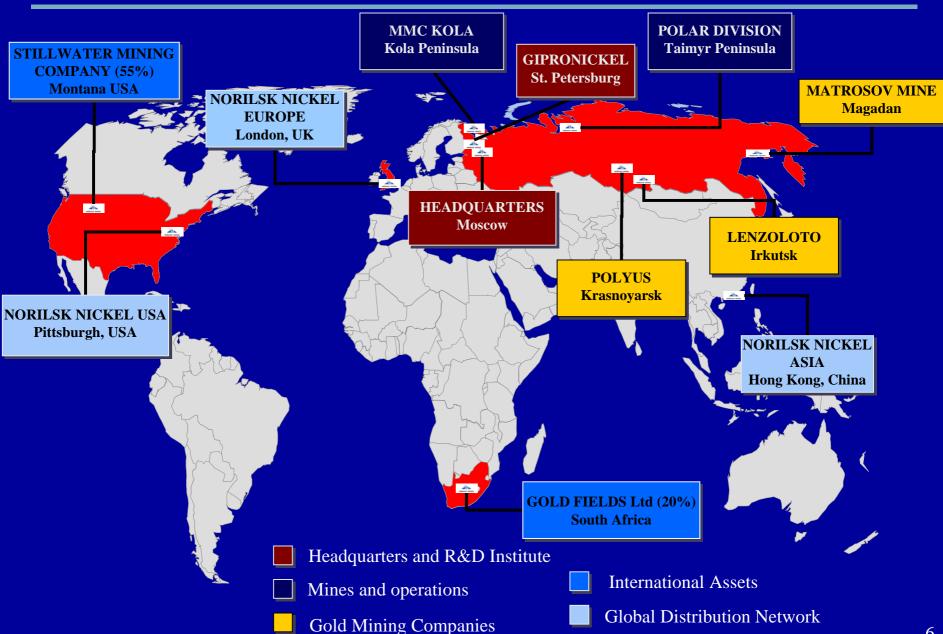
(% share of 2004 world production) 13.0 14 ¬ 12 8.7 10 6.6 8 5.2 4.7 6 3.6 3.6 3.1 4 2 Codeleo Podes Billian Rio Linko Mexico Rete Ali Kalini Kickel

Largest Gold Producers



Increasingly global presence

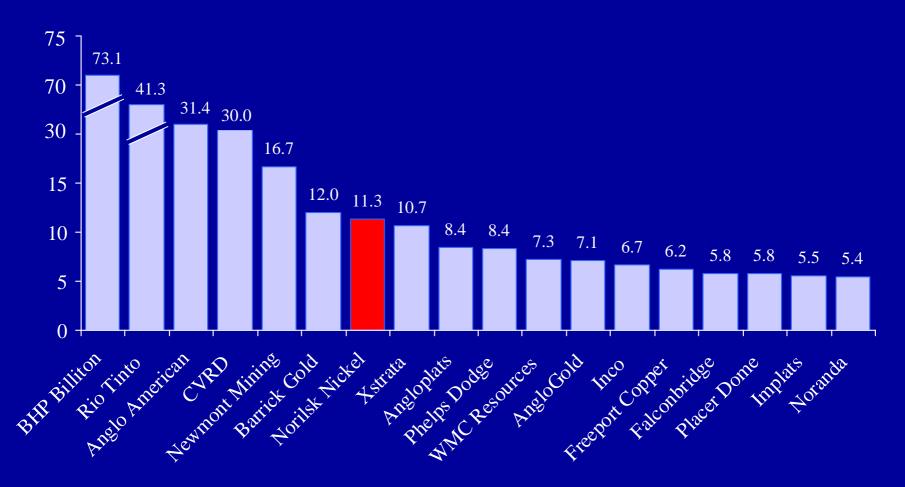




One of the world's largest quoted mining companies



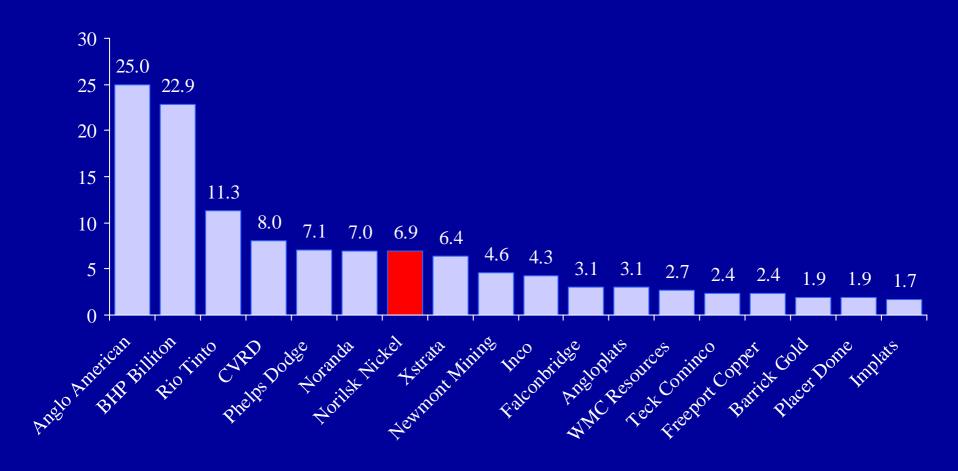
Market Capitalisation, May 2, 2005, USD bn



One of world's largest mining companies by revenues

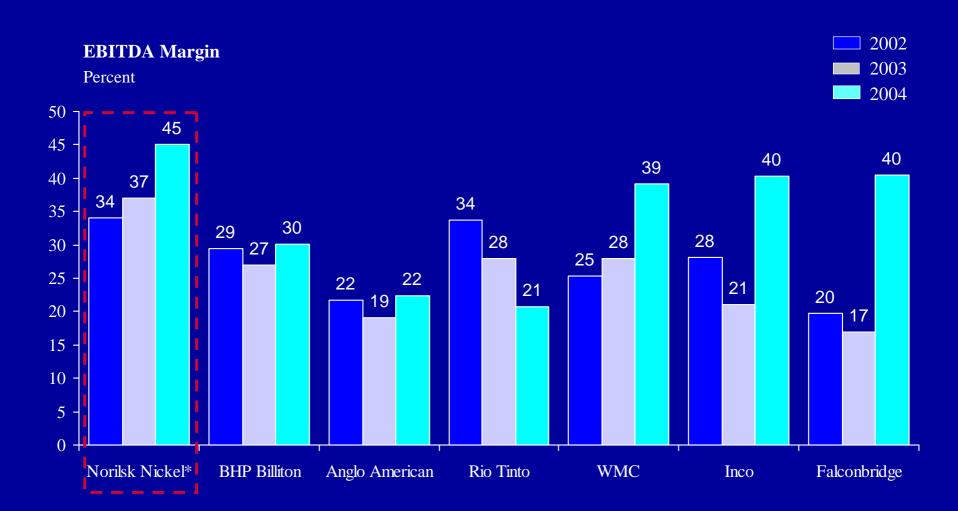


2004 Revenues, USD bn



Leading profitability in industry





^{*} For MMC Norilsk Nickel 2004 data represents 1H 2004 Source: Company reports

Largest mining and metals blue chip in Russia



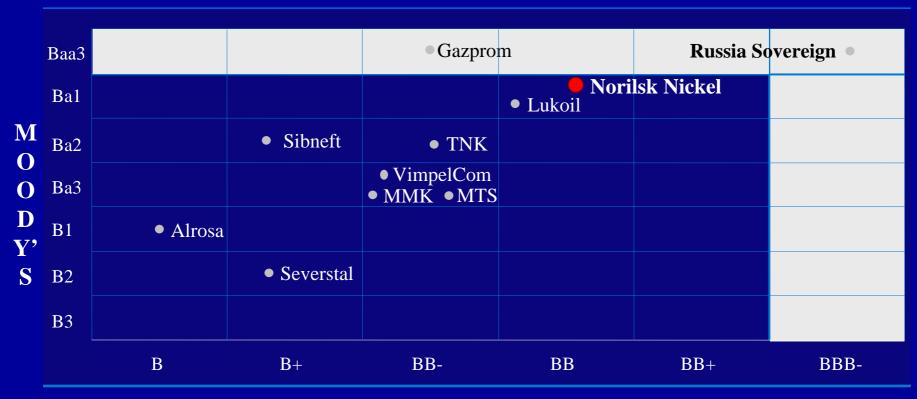


Recognized as one of Russia's most solid investments



Russian Company Credit Ratings S&P, Moody's as of 1 May 2005





Standard and Poor's

Source: Moody's and S&P

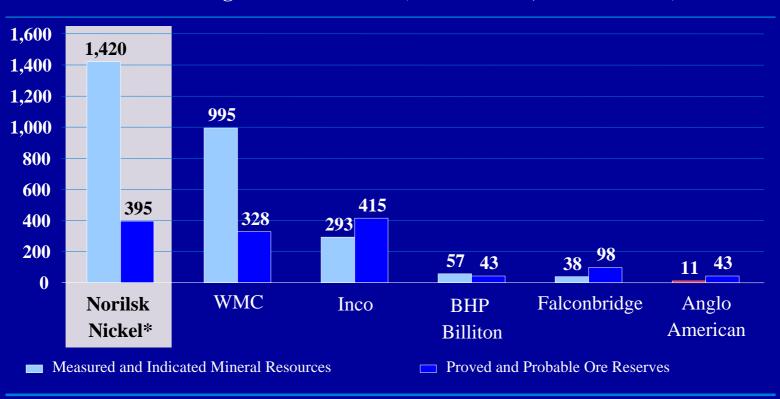


- Norilsk Nickel's standing amongst global miners and Russian companies
- Norilsk Nickel's strengths, current initiatives and corporate developments

Mineral resource and ore reserve base strength



Ore Reserves of Leading Nickel Producers (as of 1/1/2003, million tonnes)



- Base metals reserve data for 2003 and 2004 will be available with 2004 annual report
- Expecting to publish PGM data later this year once state secrecy on these minerals is lifted

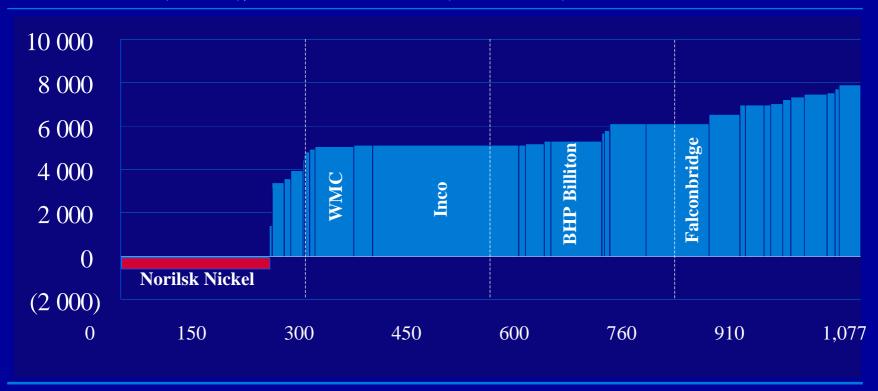
^{*} Does not include nickel resources and reserves in Norilsk-1, Zapolyarnoe, Semiletka and Kotselvaara deposits Source: Micon International, Company reports

World's lowest cost nickel producer



Global Nickel Cost Curve, 2004

Direct Cash Costs (US\$ /ton), Cumulative Production (thousand tons)



Integration through the value chain



Exploration	Mining	Concentrating	Smelting	Refining	Marketing & Distribution
• Polar Exploration	• Polar: Norilsk-1, Talhakhskoye, Oktyabroskoye	 Polar: Talnakh and Norilsk Concentrators 	 Polar: Nadezhda Plant, Copper Plant, Nickel Plant 	• Polar: Nickel Plant, Copper Plant	 Global Distribution Network
• Kola Exploration	• Kola: Zhdanovskoya, Zapolyarnoye	• Kola: Pechenga Concentrator	• Kola: Pechenga Smelter	Kola: Severonickel	

Transportation Complex

Energy and Power Infrastructure

Maintenance & Construction

R&D and Project
Design Institute

Norilsk's current priorities



Streamlining existing production operations in Kola and Polar divisions

- Cost and headcount reduction
- Outsourcing non-core functions
- Optimal configuration of operating assets
- Upgrading environmental management systems
- Evaluating sulfur reduction technologies
- Minimizing dependence of social infrastructure while continuing to support community development

Corporate development

- Consolidation and further expansion of gold operations
- Strengthening corporate governance and further improving reporting and transparency
- Strengthening control over and management of infrastructure support assets
- Identification and evaluation of new mine prospects

• Improving reporting and transparency

- Further improving financial and production reporting
- Ensuring reserve data is reported to international standards
- Further disclosure of precious metal and gold reserves

• Improving organization and processes

- Further development of management information systems
- Adoption of 3 year financial planning
- Initiating streamlining of organizational structure

Key production initiatives underway



- Streamlining production
 - Increasing equipment utilization
 - Reduce WIPs
 - Evaluating asset configuration
 - Reducing SO2 emission per ton of metal
- Cost reduction countering
 Russian inflationary trends and historical cost growth
 - Purchasing program
 - Equipment maintenance initiative
 - Performance based incentives focused on cost reduction

- replacement/refurbishment of assets beyond economic life
 - Detailed year by year capex plan
 - Standardizing and streamlining project evaluation /approval processes
- Refining ore reserve management and mine planning systems

Stable production volumes



Production volume (in '000 tons or as noted)	2005F	2004	2003	2002
Nickel	240-245	243	239	218
Copper	440-450	447	451	450
Platinum group metals (compared with previous year, %)*	NA	104%	103%	101%

Source: Company data

^{*} PGM produced in Russia

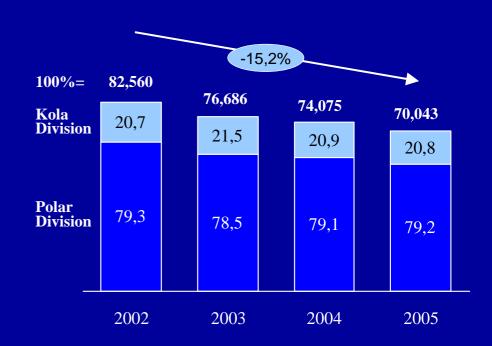
Focus on reducing costs



Cash Production Costs Breakdown by Sector (%)



Evolution of Headcount at Key Operating Divisions, 2002-05



Source: Company Financials (1H 2004)

Notes: Other includes Repairs & Maintenance (3%), Utilities (3%), Other (6%)

Source: Company data

Notes: Data as of January 1st of year indicated

Budgeted Capital Expenditures, 2005F

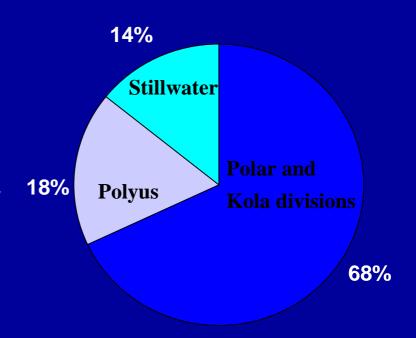


Budgeted capital expenditures, 2005F

USD M

494
131
102
727
361
366





Budgeted Capital Expenditure 2004E-2005F, Polar Division



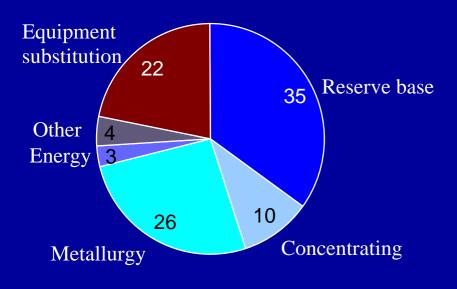
2004 Estimated

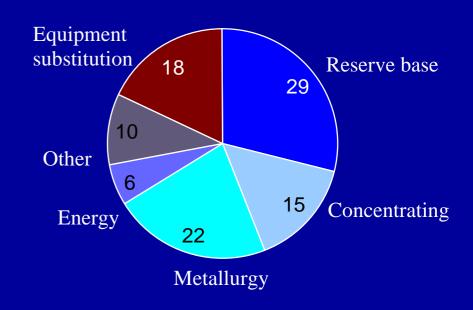
100% = 321 m USD

2001 Estimated

2005 Forecast

100% = 379 m USD





Budgeted Capital Expenditure 2004E-2005F, Kola Division

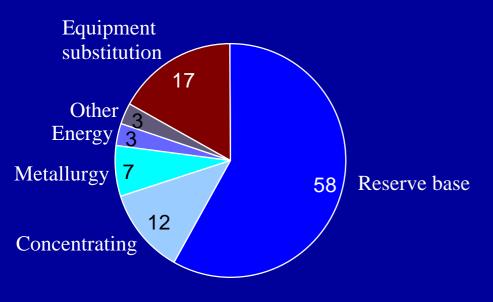


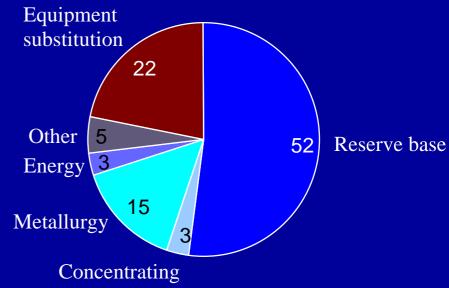
2004 Estimated

2005 Forecast

$$100\% = 59 \text{ m USD}$$

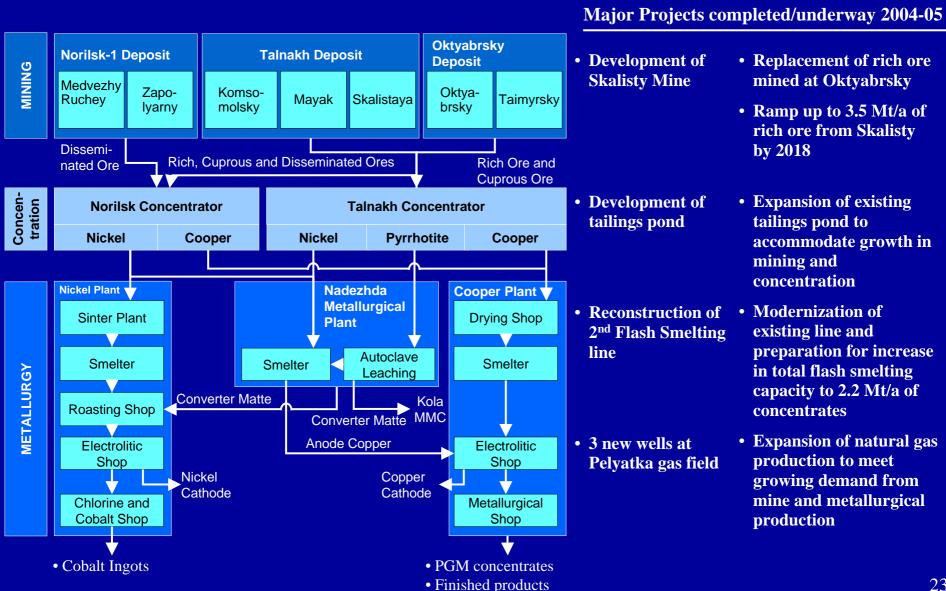






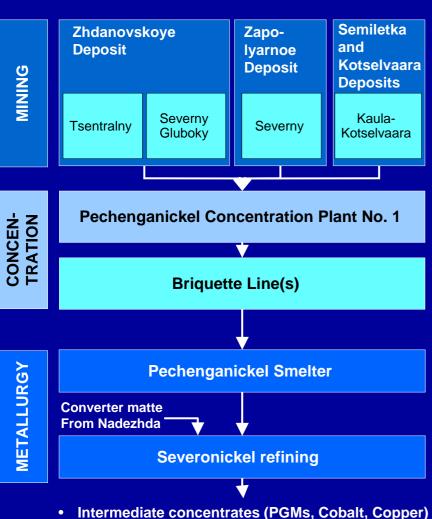
Polar Division production flow





Kola MMC production flow





Major Projects completed/underway 2004-2005

- Development of new Severny Gluboky mine
- Replenishment of mining base to maintain nickel production from Kola ore at ~ 40 Kt/a of Ni
- Production of 4 Mt/a of ore in 2010, and up to 6 Mt/a in 2015

- Installation of briquette line
- Ongoing testing of two zone Vanyukov furnace
- Support reduction of SO₂
 emissions by 135 Kt/a and increase
 Ni content of concentrates up to 9%
- Testing of modern concentrate smelting technology to increase SO₂ processing and improve metal extraction by eliminating matte conversion stage
- Further introduction in Pechenga smelter and Copper plant (Norilsk) to be reviewed

- Intermediate concentrates (PGMs, Copart, Copper)
- End products (Nickel Cathode, Carbonyl Nickel, Cooper Cathode)

Recent company developments, 2004-2005



GOLD

- April 2004 Acquisition of 20% equity stake in Gold Fields Ltd from Anglo American plc for an aggregate amount of approximately \$1.2 billion
- September 2004 February 2005 Russian gold assets consolidated under ZAO Polyus. Completed acquisitions of Panimba (Krasnoyarsk region), Chertovo Korito, Mukodek and Pervenetz (Irkutsk region) totalling around 1.0 oz reserves and estimated around 5.5 mln oz resources
- Company's 20% interest in Gold Fields Limited to be consolidated under ZAO Polyus
- Audit of gold reserves currently being carried out by SRK. Results will be available later this year.
- April 2005 Board of Directors approved general plan for spin off of gold assets. Detailed information memorandum to be prepared by August 2005

STRENGTHENING CONTROL OVER SUPPORT ASSETS

- August 2004 Signed a contract with the Finnish shipbuilding company Kvaerner Masa-Yards Inc. for the construction of an arctic container ship with a capacity of 14,500 tonnes to work the Northern Sea Route
- November 2004 Completed the reorganization of its Global Distribution Network, which now includes Nickel Asia Ltd. (Hong Kong) for the Far East and Asian markets, Norilsk Nickel Europe Ltd. (UK) for the European market, and Norilsk Nickel USA for the American markets
- March 2005 RAO UES Russia and MMC Norilsk Nickel reached an agreement to establish Norilsk-Taimyr Energy Company (NTEC), which will bring together the existing energy assets of both companies in the Norilsk Industrial Region. Subsidiary of RAO UES will lease to new company for ten years two hydroelectric stations, Ust-Khantai and Kureiskaya, with a combined capacity of 1,041 Megawatts and MMC Norilsk Nickel three thermal power plants with a total capacity of 1,205 Megawatts. RAO UES Russia will hold 49 per cent of shares in the new company, and MMC Norilsk Nickel will get 51 per cent.

Recent company developments (continued)



CORPORATE FINANCE

- September 2004 Completed a US\$500 million Eurobond issue priced at 7.125%. The issue was more than four times over-subscribed
- August 2004 International rating agencies Moody's Investors Service and Standard & Poor's Ratings Services assigned credit rating to MMC Norilsk Nickel. Moody's assigned a senior implied rating of "Ba1" with a stable outlook, Standard & Poor's assigned "BB" long-term corporate credit rating and "ruAA" Russian national scale rating with a stable outlook

CORPORATE GOVERNANCE

- Independent reserves audits for base metals (as of 1/1/2004 and 1/1/2005) to be available shortly, audit of PGMs planned following formal procedures on lifting secrecy on these metals.
- From 2004 semi-annual disclosure of financial accounts in accordance with IFRS. Full year 2004 IFRS results will be released in the first half of June 2005
- November 2004 Extraordinary general shareholder meeting approved the distribution of interim dividend for 9 months 2004 in the amount of 41.4 RUR per share

ENVIRONMENTAL POLICY

- January 2005 Management Board has approved the environmental and quality control policies, which were adopted in accordance with the requirements of international standards ISO 9001:2000 and ISO 14001:2004
- Third place in 2005 Russian rating "Environmental responsibility of the largest industrial companies"



Russian Miner – Global Player

Tav Morgan
Deputy Chairman of the Management Board

Merrill Lynch Global Metals, Mining & Steel Conference

May 12, 2005