PHARMSTANDARD – LEADING RUSSIAN PHARMACEUTICAL COMPANY

2008 Sales Results Conference Call Presentation



Disclaimer and Confidentiality Requirements

This presentation does not constitute or form part of and should not be construed as, an offer to sell or issue or the solicitation of an offer to buy or acquire securities of OJSC Pharmstandard (the "Company") or any of its subsidiaries in any jurisdiction or an inducement to enter into investment activity. No part of this presentation, nor the fact of its distribution, should form the basis of, or be relied on in connection with, any contract or commitment or investment decision whatsoever.

This presentation has been prepared solely for use in connection with the possible offering of ordinary shares (the "Shares") and global depositary receipts representing shares ("GDRs" and, together with the Shares, the "Securities") in the Company (the "Offering"). This document is an advertisement and not a prospectus and any purchase of Securities in the Offering should be made solely on the basis of information contained in the prospectus and any supplemental prospectus to be published in respect of the Offering. The information contained in this presentation has not been independently verified. No representation, warranty or undertaking, express or implied, is made as to, and no reliance should be placed on, the fairness, accuracy, completeness or correctness of the information or the opinions contained herein. None of Augment Investments Limited (the "Selling Shareholder") or the Company or any of their respective affiliates, advisors or representatives shall have any liability whatsoever (in negligence or otherwise) for any loss howsoever arising from any use of this presentation or its contents or otherwise arising in connection with the presentation.

This presentation is only for persons having professional experience in matters relating to investments and must not be acted or relied on by persons who are not Relevant Persons (as defined below). Solicitations resulting from this presentation will only be responded to if the person concerned is a Relevant Person.

This presentation is not for distribution in, nor does it constitute an offer of securities in the United States, Canada, Australia or Japan. Neither the presentation nor any copy of it may be transmitted into the United States, its territories or possessions, or distributed, directly or indirectly, in the United States, its territories or possessions. Any failure to comply with this restriction may constitute a violation of US securities laws. The presentation is not an offer of securities for sale in the United States. Securities may not be offered or sold in the United States absent registration or an exemption from registration. The Company has not registered and does not intend to register any portion of the Offering in the United States or to conduct a public offering of any securities in the United States.

This presentation is made to and directed only at (i) persons outside the United Kingdom, (ii) qualified investors or investment professionals falling within Article 19(5) and Article 49(2) (a) to (d) of the Financial Services and Markets Act 2000 (Financial Promotion) Order 2005 (the "Order"), and (iii) high net worth individuals, and other persons to whom it may lawfully be communicated, falling within Article 49(2)(a) to (d) of the Order (such persons collectively being referred to as "Relevant Persons").

This presentation and its contents are confidential and must not be distributed, published or reproduced (in whole or in part) or disclosed by recipients to any other person, whether or not such person is a Relevant Person. Failure to comply with this restriction may constitute a violation of applicable securities laws. If you have received this presentation and you are not a Relevant Person you must return it immediately to the Company. This presentation does not constitute a recommendation regarding the securities of the Company.

This presentation is not a public offer or advertisement of Securities in the Russian Federation and is not an invitation to make offers to purchase any Securities in the Russian Federation, and must not be passed on to third parties or otherwise be made publicly available in Russia. The GDRs have not been and will not be registered in Russia and are not intended for "placement" or "circulation" in Russia.

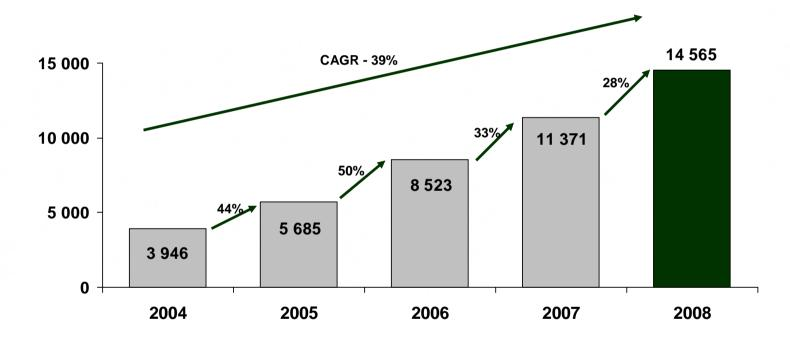
This presentation includes 'forward-looking statements'. These statements contain the words "anticipate", "believe", "intend", "estimate", "expect" and words of similar meaning. All statements other than statements of historical facts included in this presentation, including, without limitation, those regarding the Company's financial position, business strategy, plans and objectives of management for future operations (including development plans and objectives relating to the Company's projects and services) are forward-looking statements. Such forward-looking statements involve known and unknown risks, uncertainties and other important factors that could cause the actual results, performance or achievements of the Company to be materially different from results, performance or achievements are based on numerous assumptions regarding the Company's present and future business strategies and the environment in which the Company will operate in the future. These forward-looking statements speak only as at the date of this presentation. Each of the Company and the Selling Shareholder and their respective agents, employees and advisers, expressly disclaims any obligation or undertaking to update any forward-looking statements contained herein.

The information and opinions contained in this document are provided as at the date of this presentation and are subject to change without notice. All information not separately sourced is from Company data.



5 Years of Substantial Growth

Revenue, RUR mIn



Pharmstandard's sales reached RUR 14,565 million in 2008

Попростандарт

3

2008 Sales Results Conference Call

Source: company

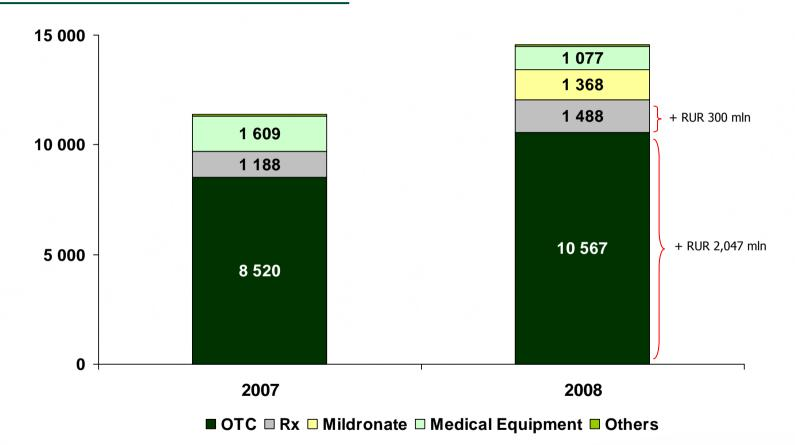
2008 Achievements

- Pharmstandard has been included into the list of strategic companies by the Government of the Russian Federation;
- Pharmstandard obtained EU GMP certifications for 6 production lines of JSC «Pharmstandard-Leksredstva»;
- Direct antiviral effect of Arbidol has been confirmed in international research centers;
- Pharmstandard acquired the Afobazol® trade mark from Donelle Company Limited entirely financed from the own funds. Afobazol® is the new original selective anxiolytic for anxiety disorders treatment and is patent protected until 2019. Pharmstandard's sales of Aobazol® started in August 2008 and reached RUR218 million since
- Pharmstandard announces successful development of SOLMIR project. According to the agreement with Solvay Pharmaceuticals (France), Pharmstandard will produce 2 immunomodulating products - IRS19® and Imudon®. The sales of IRS19® has been recently started and achieved RUR31 million in December 2008;
- Pharmstandard's gene-engineering products showed noticeable dynamic. The sales of Bioinsulin® grew by 36% to RUR164 million;
- From the beginning of the year, the Company launched 14 new products. New products contribution was RUR 212 million in 2008.



Revenue Breakdown

Sales structure, RUR mln



OTC segment grew by 24%, Rx segment (excluding Mildronate) by 25%

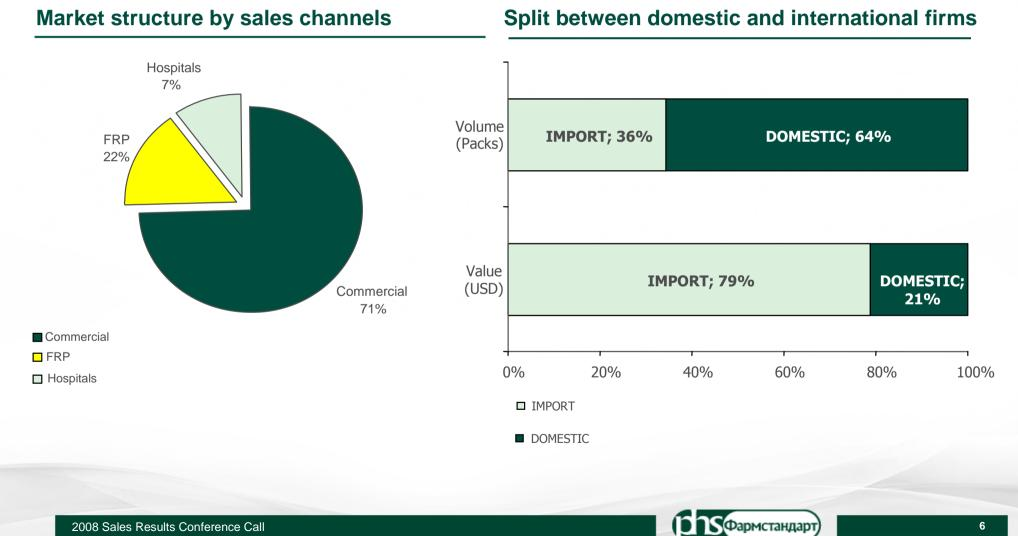
Фармстандарт

5

2008 Sales Results Conference Call

Source: company

Russian Market Structure

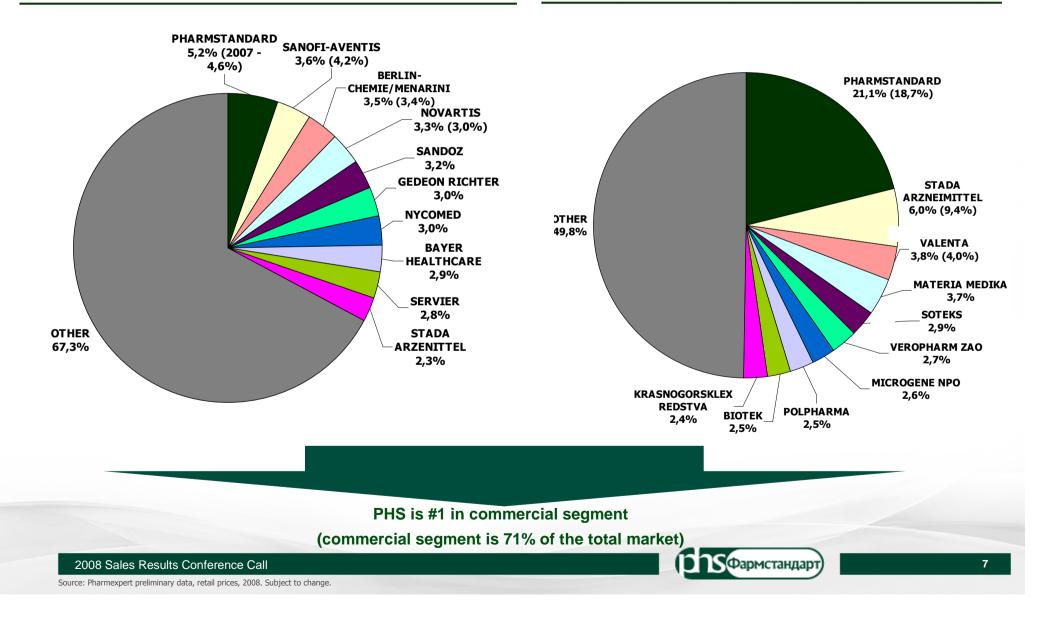


Source: Pharmexpert, retail prices 9m 2008

A Leader in the Russian Commercial Segment

Commercial Segment - Market Share – All Companies

Commercial Segment - Market Share - Domestic



Product Launches in 2008

Product	Date	Description	ATC value, 2007, US\$ mln	ATC value, 2008, US\$ mln
OTC				
Influnorm	Jul08	R05A - cold preparation without anti-infectives	157	205
Pentalgine Plus	Mar08	N02B - non-narcotics analgesics and antypyretics	216	281
Complivit Ophtalmo	Jul08	A11A - multivitamins with minerals	204	252
Complivit Se	Aug08	A11A - multivitamins with minerals	204	252
Complivit Fe	Aug08	A11A - multivitamins with minerals	204	252
Complivit Mg	Sep08	A11A - multivitamins with minerals	204	252
Neurocomplit	Feb08	A11D - B1 vitamin and combinations	39	55
Lactazar	Sep08	A15A - appetite stimulants	1	2
Neosmectine	Jan08	A07B - intestinal absorbent antidiarrhoeals	41	61
Rx				
Combilipen	Feb08	A11D3 - (injections) - B1 vitamin and combinations	25	39
Octolipen	May08	A05B0 - hapatic protectors	187	250
Neupomax	Jun08	L03A1 - colony-stimulating factors	13	13
Formetin	Sep08	A10B2 - biguanide antidiabetics	19	28
Bloctran	Mar08	C09C0 - antgiotensine-2 antagonists plain	19	29

2008 Sales Results Conference Call



Source: Company

Product Launches in 2009

Product	Date	Description	ATC value, US\$ mln
Complivit Anti-stress	Jun09	A11A - multivitamins with minerals	252
Complivit Siyanie	Jun09	A11A - multivitamins with minerals	252
Complivit Diabetes	Jun09	A11A - multivitamins with minerals	252
Mildronate, ampules	Aug09	C01D - coronary therapy excluding calcium antagonists and nitrites	113
Traneksam	Sep09	B02A - antifibrinolytics	3
Complivit Woman 45+	Nov09	A11A - multivitamins with minerals	252
Complivit Active (Chewing), 3-10 years	Nov09	A11A - multivitamins with minerals	252
Codelac Broncho, syrup	Dec09	R05D - antitussives	110
Codelac Broncho, tablets	Jun09	R05D - antitussives	110
Magnelis B6	Apr09	A12C - other mineral supplement	36
Zinocap, aerosol	Sep09	D05A - topical antipsoriasis product	22
Zinocap, cream	Sep09	D05A - topical antipsoriasis product	22

2008 Sales Results Conference Call



Source: Company

		2008			2007 Volume 08/07		Sales 08/07			
Nº BRAND	Volume (mln packs)	Sales (mln RUR)	% of total sales	Volume (mln packs)	Sales (mln RUR)	% of total sales	Change	%	Change	%
1 Arbidol	26,349	2 731	20%	25,064	2 316	24%	1,285	5%	415	18%
2 Terpincod	15,715	1 606	12%	18,921	1 322	14%	-3,207	-17%	284	21%
3 Pentalgin	31,964	1 582	12%	28,757	1 314	14%	3,207	11%	268	20%
4 Mildronate	6,521	1 368	10%	0,000	0	0%	6,521	-	1 368	-
5 Complivit	10,321	673	5%	11,377	623	6%	-1,056	-9%	50	8%
6 Codelac	10,331	670	5%	9,148	468	5%	1,182	13%	202	43%
7 Flukostat	4,969	561	4%	4,565	502	5%	0,404	9%	58	12%
8 Phosphogliv	1,318	424	3%	1,107	356	4%	0,210	19%	68	19%
9 Amixin	0,791	337	3%	0,578	247	3%	0,213	37%	91	37%
10 Corvalol	53,821	236	2%	41,402	155	2%	12,419	30%	82	53%
Other brands	487,104	3 237	24%	480,737	2 407	25%	6,367	1%	830	34%
TOTAL SALES	649,203	13 423	100%	621,658	9 708	100%	27,545	4%	3 715	38%

2008					2007		Volume 08/07		Sales 08/07	
№ BRAND	Volume (mln packs)	Sales (mln RUR)	% of total sales	Volume (mln packs)	Sales (mln RUR)	% of total sales	Change	%	Change	%
1 Arbidol	26,349	2 731	26%	25,064	2 316	27%	1,285	5%	415	18%
2 Terpincod	15,715	1 606	15%	18,921	1 322	16%	-3,207	-17%	284	21%
3 Pentalgin	31,964	1 582	15%	28,757	1 314	15%	3,207	11%	268	20%
4 Complivit	10,321	673	6%	11,377	623	7%	-1,056	-9%	50	8%
5 Codelac	10,331	670	6%	9,148	468	5%	1,182	13%	202	43%
6 Flukostat (tablets)	4,931	555	5%	4,519	495	6%	0,412	9%	59	12%
7 Amixin (125mg)	0,727	317	3%	0,512	226	3%	0,215	42%	91	40%
8 Corvalol	53,821	236	2%	41,402	155	2%	12,419	30%	82	53%
9 Afobazol	1,503	218	2%	0,000	0	0%	1,503	-	218	-
10 Activated charcoal	65,533	162	2%	51,117	60	1%	14,416	28%	102	170%
Other brands	389,946	1 818	17%	382,163	1 542	18%	7,783	2%	277	18%
TOTAL SALES	611,141	10 567	100%	572,980	8 520	100%	38,161	7%	2 047	24%

		2008			2007 Volum		Volume	Volume 08/07		8/07
Nº BRAND	Volume (mln packs)	Sales (mln RUR)	% of total sales	Volume (mln packs)	Sales (mln RUR)	% of total sales	Change	%	Change	%
1 Mildronate	6,521	1 368	48%	. ,	0	0%		-	1 368	-
2 Phosphogliv	1,318	424	15%	1,107	356	30%	0,210	19%	68	19%
3 Biosulin	0,373	164	6%	0,244	120	10%	0,129	53%	44	36%
4 Reduxin	0,133	113	4%	0,000	0	0%	0,133	-	113	-
5 Cyclodol	2,390	83	3%	0,962	29	2%	1,429	149%	53	184%
6 Pikamilon	3,189	61	2%	2,539	45	4%	0,650	26%	16	35%
7 Renipril	1,749	60	2%	1,953	68	6%	-0,205	-10%	-8	-11%
8 Azitrox	0,376	57	2%	0,256	37	3%	0,121	47%	20	52%
9 Sulfokamfokain	1,627	42	1%	1,843	34	3%	-0,216	-12%	8	23%
10 Liptonorm	0,152	41	1%	0,081	21	2%	0,071	87%	19	91%
Other brands	20,234	444	16%	39,693	477	40%	-19,458	-49%	-33	-7%
TOTAL SALES	38,062	2 856	100%	48,678	1 188	100%	-10,616	-22%	1 668	140%

Distributors

Distributor	2007	% of Sales	2008	% of Total Sales
Katren	1 168	15%	2 593	19%
Genesis	1 427	18%	1 673	12%
Protek	889	11%	1 886	14%
Sia	685	9%	1 893	14%
ROSTA	472	6%	1 070	8%
Total	4 641	60%	9 116	68 %

2008 Sales Results Conference Call



Source: Company



Q & A



2008 Sales Results Conference Call

14