

# Perspectives on Russia & Ukraine

Antonio Melo
Chief Operational Officer

IGD Conference Global Retailing '08 New Horizons, Bright Ideas

London, May 2008







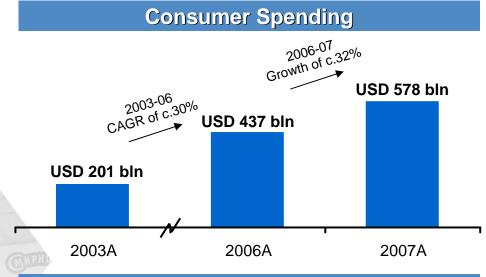




### Russian Food Retail Market ...

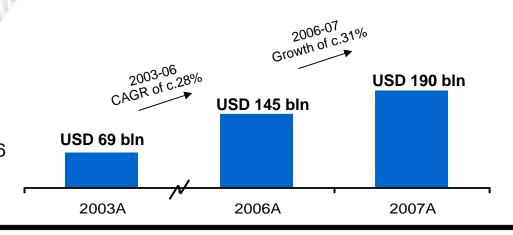
## ... is One of the Fastest Growing in the World ...

- Russian consumer spending is growing steadily
  - It increased at a CAGR of 30% from 2003 to 2006, and...
  - ...grew by another 32% in 2007 over 2006



#### **Russian Food Retail Market Evolution**

- The total Russian food retail market is following the trend
  - Growing at 28% CAGR between 2003 and 2006 (in value terms)
  - and by approximately 31.0% in 2007 over 2006











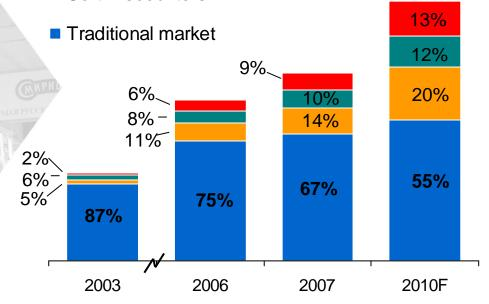
### **Russian Food Retail Market**

### ... is Very Immature

- Modern retail formats grow much faster than the total food retail market:
  - 2003-06 CAGR of 52.1%;
  - 2007 growth of 49.4%.
- But at the end of 2007 modern trade represented only 32.6% (in cities with population of above 100,000 inhabitants), which is extremely low compared to developed markets
- Share of modern retail formats is expected to reach 45.7% by 2010

### Modern Formats<sup>(1)</sup> Evolution & Forecast

- Hypemarkets
- Supermarkets
- Soft Discounters







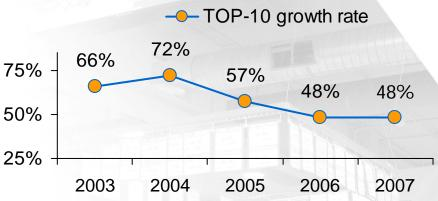




### Russian Food Retail Market...

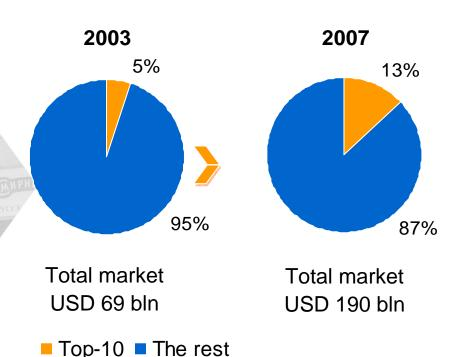
### ... is Very Fragmented

#### **Top-10 Historical Growth Rates**



- At the end of 2007 Top 10 players accounted for only 13% of the market compared to 60 to 80% in the European countries
- Historical Top-10 growth rates:
  - 2003-2006 CAGR of 56.3%; 2007 48%...
- ...suggest that going forward Top-10 players will be the fastest growing part of the market...
- ...on the back of decreasing share of non-organized trade, strong organic growth & ongoing market consolidation

#### Top-10 Market Share, 2003 - 2007









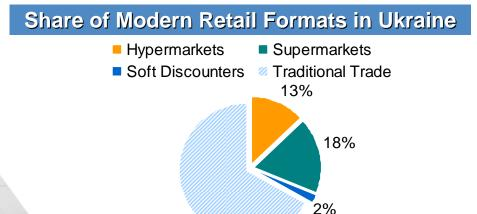


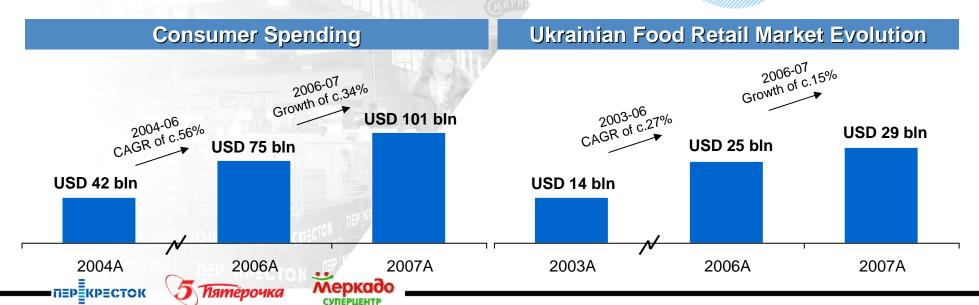
### Ukrainian Food Retail Market ...

67%

### ... Also Offers Significant Growth Potential...

- Second largest country in Central and Eastern Europe in terms of population
- Fast growing consumer spending
- Fast growing food retail market :
  - 2003-06 CAGR of 27.2%.
  - 2007 growth of 15.2%;
- Penetration rate of modern retail formats is also still very low (33%)





Sources: Planet Retail, Euromonitor International



### Russian and Ukrainian Markets ....

### ... Have Just Entered the Phase of Rapid Growth of Organized Retail











### X5 Retail Group...

#### ... a Clear Leader in the Russian Food Retail Market

#### X5 today..

- #1 food retailer in Russia in terms of revenue
- USD 5,320 million of net revenues in 2007
- Strong international management team
- 868 company-managed stores in Russia and Ukraine<sup>(1)</sup>
- In addition, 688 stores operated by X5's franchisees across Russia and in Kazakhstan<sup>(1)</sup>
- Over 609 thousand sq. m. of net selling space<sup>(1)</sup>
- Approximately 605 million customer visits in 2007

FY	2007 Retail	Revenue (	Growth
53%	47%	42%	33%
X5 Retail Group	Magnit	Dixy of	Seventh Continent

#	Company	FY2007 Sales (USD mln)	% in Top 10
1.	X5	5,320	21.4%
2.	Metro	4,600	18.5%
3.	Magnit	3,677	14.8%
4.	Auchan	3,200	12.9%
<b>5.</b>	Lenta	1,560	6.3%
6.	Kopeyka	1,490	6.0%
7.	Dixy	1,430	5.8%
8.	Seventh Continent	1,275	5.1%
9.	Viktoria	1,156	4.7%
10.	O'Key	1,115	4.5%
	Total	24,823	100.0%











### **Strategy Diversified Across Formats...**

### ... The Largest Multi-Format Food Retailer In Russia

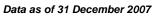
#### **Soft Discount Stores**



Data as of 31 December 2007

- 674 stores
- Total net selling space 357,517 sq. m.
  - Sales per sq. m. USD 11,375
- 3.500 SKUs
- Average assortment • Fresh & perishable products 46%

#### **Supermarkets**





- 179 stores
- Total net selling space 191,730 sq. m.
- Average assortment 15.000 SKUs
- Sales per sq. m. USD 12,959
- Fresh & perishable products -41%

#### **Hypermarkets**

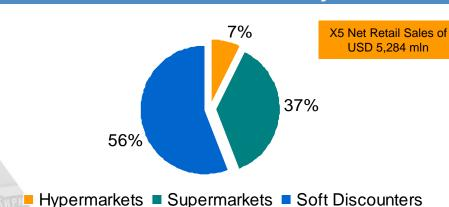




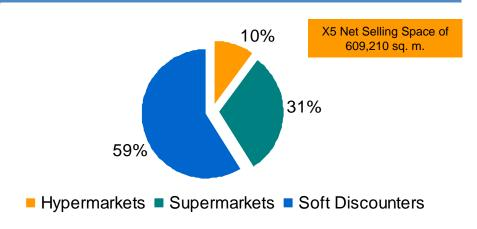
Data as of 31 December 2007

- 14 Compact & 1 Full Size Store
- Average net selling space Compact: 4,000 sq. m. Full-size: 5,000-10,000 sq. m.
- Average assortment Compact: 30,000 SKUs Full-size: 40,000-60,000 SKUs
- Sales per sq. m. USD 8,909
- Fresh & perishable products 40%

#### X5 '07 Sales Break Down by Format



X5 '07 Store Area Break Down by Format









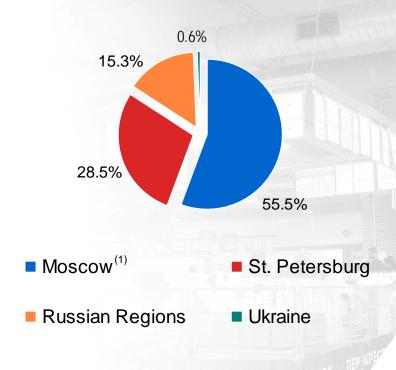




### ... National Presence With Leading Position in Moscow and St. Petersburg

### 2007 Net Retail Sales by Region

FY07 Net Retail Sales of USD 5,284 million



### 2007 Sales, EOP Store Locations and Selling Space

Region	FY07 Net Retail Sales (\$m)	No of Stores	Net Selling Space ('000 sq. m.)
Moscow	2,934.7	418	299.8
St. Petersburg	1,506.4	263	159.1
Yekaterinburg	68.9	34	12.5
Chelyabinsk	93.0	49	18.6
Nizhniy Novgorod	223.5	38	31.4
Samara	133.3	15	19.6
Southern Russia	105.7	9	13.2
Other Russian Regions	186.7	37	48.8
Ukraine	32.1	5	6.2
Total	5,284.3	868	609.2









### **Premium Growth Prospects**

### ...Sales Growth Driven By...

Like-for-like Sales

- Pricing Initiatives
- Optimising product assortment
- Improving merchandising / store layouts
- Improving loyalty programs

**New Store Openings** 

- Strong pipeline of new store openings
  - Commitment to Moscow & St. Petersburg
  - Expansion into the European part of Russia & Urals

M&A

- Selective acquisitions of small chains and franchisee buyouts
- Strategic potential acquisition of Karusel<sup>(1)</sup>









### Like-for-like Sales...

### ...Driven By...

#### **Pricing Initiatives**

- Price offers for a group of SKUs during a certain period
- In/out actions
- Packaged offers

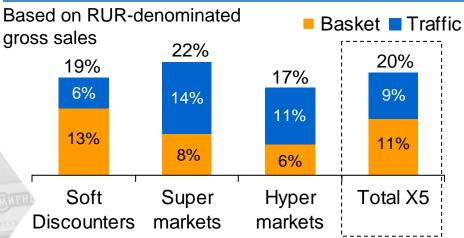
#### **Rationalizing Assortment**

- Increasing share and improving quality of fresh & perishable products
- Non-food
- Private label
- Increasing self-service, including pre-packaging

### **Improving Loyalty Programs**

- Loyalty cards
- Social programs

### Group 2007 LFL (1) Performance by Format



### **Merchandising & PR**

- TV
- · Mass media
- Billboards
- Leaflets (both in-store & direct mailing)



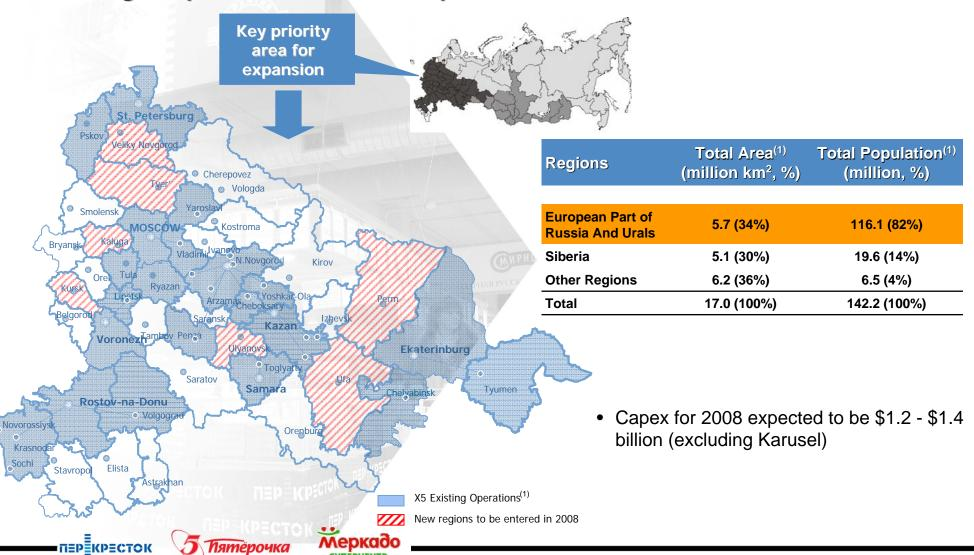






### **New Store Openings ...**

### ... Through Expansion Into The European Part Of Russia & Urals



Source: Business Analytica (1) As at 31 December 2007



### Karusel Acquisition<sup>(1)</sup>...

### ... Compelling Investment Proposition

Significant Step-Up in Scale of X5's Business

 reinforce its position as Russia's largest food retail operator in terms of revenue and increase X5's lead ahead of its closest competitors by over 30%<sup>(2)</sup>

Immediate Position as a Leading Hypermarket Operator

 immediately establish a leading position in the hypermarket format, the fastest growing food retail format in Russia

**Excellent Geographic Fit** 

 enhance the Company's scale and efficiencies in the regions of its operations as Karusel's stores are complementary to existing regional presence of X5

Acquisition of High Quality Assets

 enhance X5's asset base with high quality locations and real estate ownership

Financially Compelling Acquisition

extract significant synergies from the combination of the two businesses









### **X5 Business Strategy**

### Supplier Relationship Enhancement & Logistics Infrastructure Development

#### **Supplier Relationship Enhancement**

- Relationship with suppliers one of our key competitive strengths
- X5 is an attractive partner for both national and local suppliers on the back of growing sales volumes and expansion throughout the European Russia and the Urals
- More than half of X5's supplies are negotiated centrally
- At 31 December 2007 X5 sourced from approximately 4,000 suppliers
- X5's ten largest suppliers account for approximately 10% of total purchasing

#### **Logistics Infrastructure Development**

- Total DCs area operated by X5 at the end of 2007 was appr. 144 thousand sq.m.
- Current average level of centralization for the total Company is 47%
- X5 is implementing an ambitious long-term project to build an integrated logistics infrastructure, based on a network of multiformat distribution centers located in all big cities in the regions of X5 operations
- Expected results:
  - · Improved labor productivity
  - Decrease in inventories
  - Support for promo activities and private label development
  - Support for fresh offers

Creation of a professional distribution operator for retail in Russia



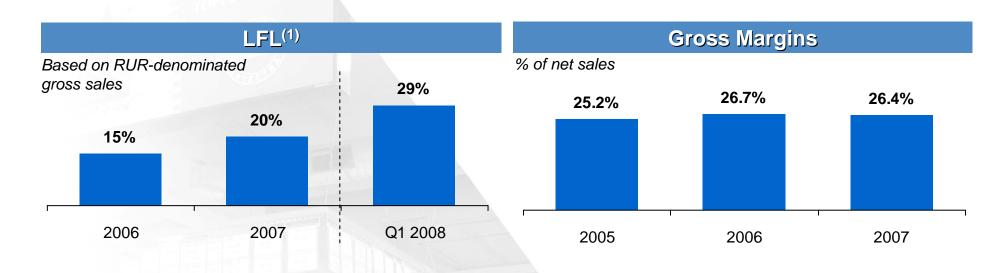


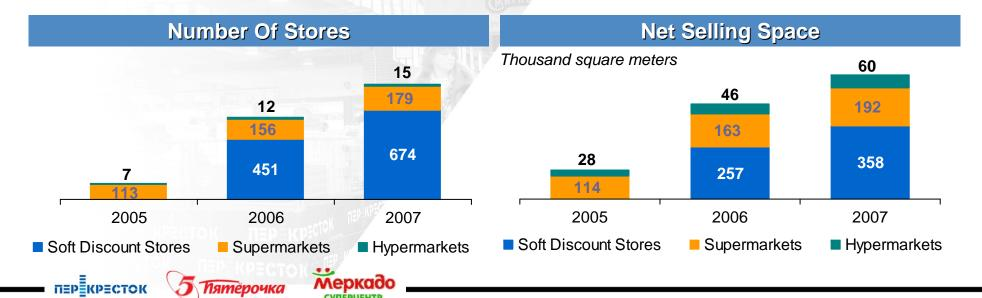






### **X5 Track Record of Operating Performance**





Source: X5 Retail Group

<sup>1)</sup> LFL retail sales are calculated on a pro-forma basis, i.e. by including acquired Pyaterochka stores for the full year in each of 2006 and 2007





### X5 Track Record of Financial Performance

### ...Strong Growth Combined With Highly Attractive Margins

USD mln	2007	2006	% change, y-o-y
Net Sales	5,320.4	3,485.4	<b>53</b> %
Retail	5,284.3	3,460.4	53%
Gross Profit	1,403.9	928.9	<b>51%</b>
% Gross Margin	26.4%	26.7%	
EBITDA	479.3	296.7	62%
% EBITDA Margin	9.0%	8.5%	
Operating Profit	336.9	210.3	60%
% Operating Margin	6.3%	6.0%	
Net Profit	143.7	102.2	41%
% Net Margin	2.7%	2.9%	











### **Q1 Trading Update**

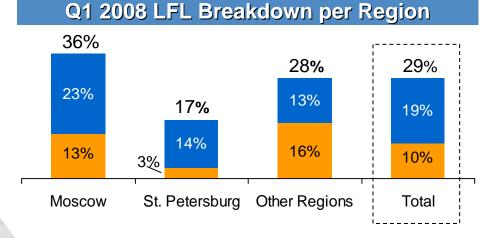
Basket

### ... Continuing Strong Performance

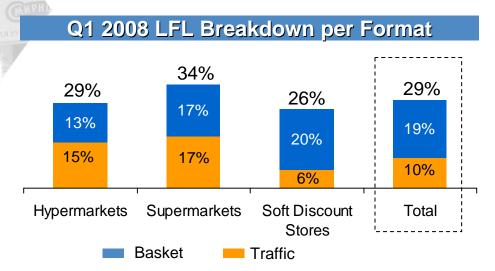
- 61% increase in net retail sales in Q1-08 over Q1-07
- 29% LFL growth in Q1-08
- 62 new stores opened adding 30,087 sq. m. of net selling space in Q1-08

	Q1 2007	Q1 2008	YoY
Net Retail Sales	1,101	1,775	61.2%

	As of 31 Dec 2007	As of 31 Mar 2008	Net added in Q1-08
Stores	868	930	62
- Discounters	674	731	57
- Supermarkets	179	183	4
- Hypermarkets	15	16	1
Net Selling Space ('000 sq. m.)	609,210	639,297	30,087
- Discounters	357,517	379,084	21,567
- Supermarkets	191,730	196,102	4,372
- Hypermarkets	59,963	64,111	4,148



Traffic









Source: X5 Retail Group





### **Disclaimer**

This presentation does not constitute or form part of and should not be construed as an advertisement of securities, an offer or invitation to sell or issue or the solicitation of an offer to buy or acquire or subscribe for securities of X5 Retail Group N.V. or any of its subsidiaries or any depositary receipts representing such securities in any jurisdiction or an invitation or inducement to engage in investment activity in relation thereto. In particular, this presentation does not constitute an advertisement or an offer of securities in the Russian Federation.

No part of this presentation, nor the fact of its distribution, should form the basis of, or be relied on in connection with, any contract or commitment or investment decision whatsoever.

No representation, warranty or undertaking, express or implied, is given by or on behalf of X5 Retail Group N.V. or any of its directors, officers, employees, shareholders, affiliates, advisers, representatives or any other person as to, and no reliance should be placed on, the fairness, accuracy, completeness or correctness of the information or the opinions contained herein or any other material discussed at the presentation. Neither X5 Retail Group N.V. nor any of its directors, officers, employees, shareholders, affiliates, advisors, representatives or any other person shall have any liability whatsoever (in negligence or otherwise) for any loss howsoever arising from any use of this presentation or any other material discussed at the presentation or their contents or otherwise arising in connection with the presentation.

This presentation includes statements that are, or may be deemed to be, "forward-looking statements", with respect to the financial condition, results, operations and businesses of X5 Retail Group N.V. These forward-looking statements can be identified by the fact that they do not only relate to historical or current events. Forward-looking statements often use words such as" anticipate", "target", "expect", "estimate", "intend", "expected", "plan", "goal" believe", or other words of similar meaning.

By their nature, forward-looking statements involve risk and uncertainty because they relate to future events and circumstances, a number of which are beyond X5 Retail Group N.V's control. As a result, X5 Retail Group N.V's actual future results may differ materially from the plans, goals and expectations set out in these forward-looking statements. X5 Retail Group N.V. assumes no responsibility to update any of the forward looking statements contained in this presentation.

This presentation is not for distribution in, nor does it constitute an offer of securities for sale, or the solicitation of an offer to subscribe for securities in Australia, Canada, Japan or in any jurisdiction where such distribution, offer or solicitation is unlawful. Neither the presentation nor any copy of it may be taken or transmitted into the United States of America, its territories or possessions, or distributed, directly or indirectly, in the United States of America, its territories or possessions or to, or viewed by any U.S. person as defined in Regulation S under the US Securities Act 1933 (the "Securities Act"). Any failure to comply with these restrictions may constitute a violation of United States, Australian, Canadian or Japanese securities laws. The distribution of this presentation in certain jurisdictions may be restricted by law and persons into whose possession this document or any other document or other information referred to herein comes should inform themselves about, and observe, any such restrictions. Any failure to comply with these restrictions may constitute a violation of the securities law of any such jurisdiction.

For Russian law purposes, the securities mentioned in this presentation (the "Securities") represent foreign securities. It is not permitted to place or publicly circulate the Securities on the territory of the Russian Federation at present. No prospectus for the issue of the Securities has been or is intended to be registered with the Federal Service for Financial Markets of the Russian Federation. The information provided in this presentation is not intended to advertise or facilitate the offer of the Securities in the territory of the Russian Federation. This presentation does not represent an offer to acquire the Securities or an invitation to make offers to acquire the Securities.

The information and opinions contained in this document are provided as at the date of this presentation and are subject to change without notice. Some of the information is still in draft form and neither X5 Retail Group N.V. nor any other party is under any duty to update or inform recipients of this presentation of any changes to such information or opinions. In particular, it should be noted that some of the financial information relating to X5 Retail Group N.V. and its subsidiaries contained in this document has not been audited and in some cases is based on management information and estimates.

Neither X5 Retail Group N.V. nor any of its agents, employees or advisors intend or have any duty or obligation to supplement, amend, update or revise any of the statements contained in this presentation.





