

Raspadskaya - Russia's Leader in Coking Coal

Investor Presentation











London, 24-25 October 2007





This presentation does not constitute or form part of, and should not be construed as, an offer to sell or issue or the solicitation of an offer to buy or acquire securities of the Company or any of its subsidiaries in any jurisdiction or an inducement to enter into investment activity in any jurisdiction. Neither this presentation nor any part thereof, nor the fact of its distribution, shall form the basis of, or be relied on in connection with, any contract or commitment or investment decision whatsoever. The information contained in this presentation has not been independently verified. The information in this presentation is subject to verification, completion and change without notice and neither the Company is under any obligation to update or keep current the information contained herein. Accordingly, no representation or warranty, express or implied, is made or given by or on behalf of the Company or any of its respective members, directors, officers or employees nor any other person accepts any liability whatsoever (in negligence or otherwise) for any loss howsoever arising from any use of this presentation or its contents or otherwise arising in connection therewith.

This presentation and the information contained herein does not constitute and should not be construed as an offer to sell or the solicitation of an offer to buy securities in the United States as defined in Regulation S under the US Securities Act of 1933 (the "Securities Act"). Any securities of the Company may not be offered or sold in the United States absent registration or an exemption from registration under the Securities Act. The Company has not registered and does not intend to register any portion of the Offering in the United States or to conduct a public offering of securities in the United States.

This presentation does not constitute a public offering or an advertisement of securities in the Russian Federation and does not constitute an offer or a proposal to make offers or to acquire any securities in the Russian Federation.

This presentation contains "forward-looking statements" which include all statements other than statements of historical fact. Such forward-looking statements can often be identified by words such as "plans," "expects," "intends," "estimates," "will," "may," "continue," "should" and similar expressions. Such forward-looking statements involve known and unknown risks, uncertainties and other important factors beyond the Company's control that could cause the actual results, performance or achievements of the Company to be materially different from future results, performance or achievements expressed or implied by such forward-looking statements. Such forward-looking statements are based on numerous assumptions regarding the Company's present and future business strategies and the environment in which the Company will operate in the future. By their nature, forward-looking statements involve risks and uncertainties because they relate to events and depend on circumstances that may or may not occur in the future. These forward-looking statements speak only as at the date as of which they are made, and none of the Company or any of its respective agents, employees or advisors intends or has any duty or obligation to supplement, amend, update or revise any of the forward-looking statements contained herein to reflect any change in the Company's expectations with regard thereto or any change in events, conditions or circumstances on which any such statements are based. The information and opinions contained in this presentation are provided as at the date of this presentation and are subject to change without notice.



Raspadskaya – Key Investment Highlights

Russian leading coking coal producer

- Largest high quality coking coal reserves in Russia
- Largest producer of coking coal in Russia
- Top-ten producer of coking coal in the world

Efficiency

- Low cash cost of concentrate production US\$17.2 per ton in 1H2007
- Labor productivity on par with global peers
- Compact integrated operating complex employing modern highly-productive equipment

Professional management

- Optimal and highly efficient production
- Continued focus on safety procedures
- Experienced management proved by efficient operation track record

Strong financial performance

- 2006 Revenue US\$469m and EBITDA US\$259m (on pro-forma)
- EBITDA margin c. 59% in 2005, 55% in 2006 and 59% in 1H2007
- More than 50% of the 2004-2010 CAPEX program has been already completed

Growth potential

- Target production volume growth: up to 17 mtpa by 2010
- Strengthening of positions in domestic market: K and KO grade introduction and LT contracts
- Growth of market share in Ukraine and Eastern Europe
- Access to rapidly growing Asian markets
- Potential to increase reserves and resources

Sound financial policies

- Net Debt / EBITDA below 3x
- Dividend pay out ratio in the range of 25%-50% of IFRS net income



Raspadskaya - Key Facts and Figures

- Coal production 100% coking coal
- JORC reserves = 782 million tonnes¹, resources = 1,461 million tonnes
- Long reserve life over 70 years²
- Average number of employees 7 390 in 1H2007
- Production per underground mining employee over 16 000 tppy (2006)
- 3 production sites
 - → 2 mines (5 longwall faces)
 - → 1 open-pit (2 highwall faces)
 - → 1 mine under construction
- 70 to 80% of sales to Russian steel producers and coking chemical plants

1H 2007 Sales +55% half-on-half US\$339 million 1H 2007 EBITDA US\$199 million +66% half-on-half +4%

1H 2007 EBITDA margin

59%

¹ Proved and probable, calculated on the international basis, IMC report as of 30 June 2006

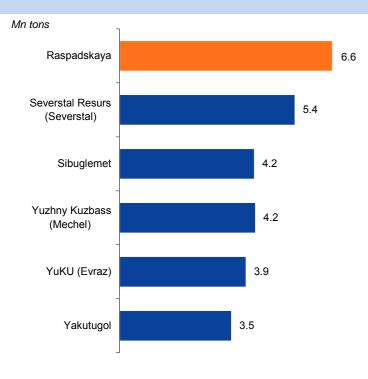
² calculated based on 2006 production of 10.6 mt



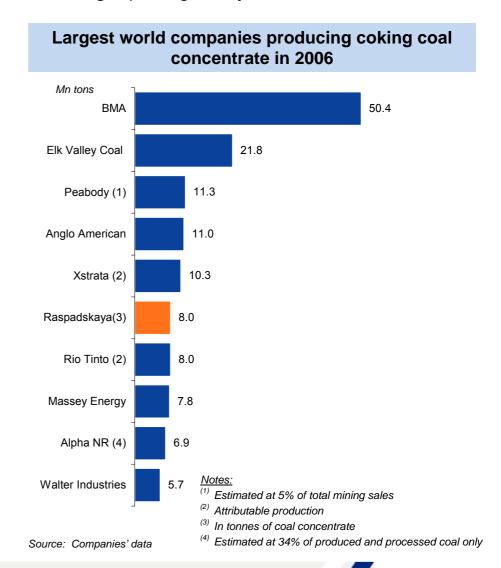
Leading Producer of Coking Coal

Largest coking coal producer in Russia by volume and among top ten globally

Largest Russian coking coal producers in 1H2007



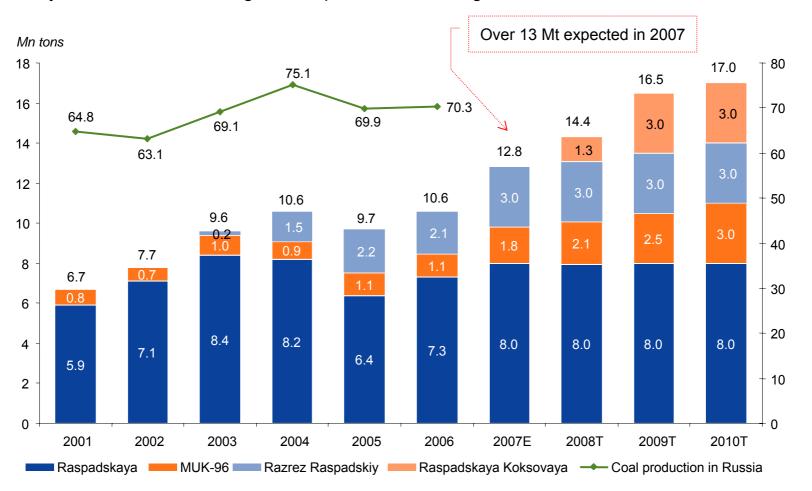
Source: CDU TEK form UDP-3.10





High-quality Reserves and Strong Production

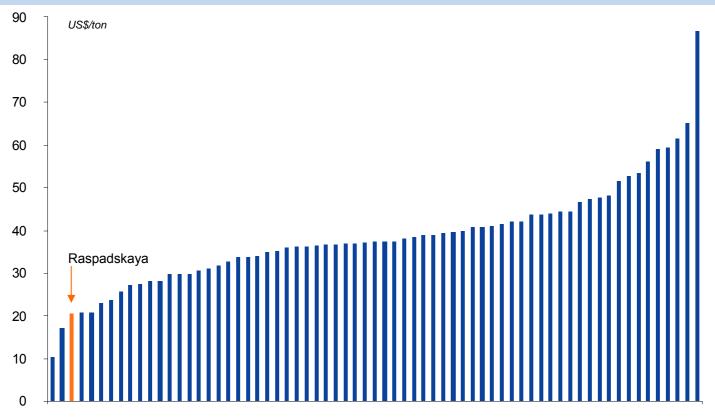
- Favourable mining and geological conditions: Forceful continuous seams (1.5 to 5 m) with flat dip <10°</p>
- Average coal output growth at Raspadskaya in 2001-2006 was 10% in comparison with Russia's average of 2.8%
- Raspadskaya's share of total coking coal output in Russia has grown to 18% in 1H2007 from 10% in 2001





■ Further substantial cash cost reduction: From US\$18.8/t in 2006 to \$17.2/t in 1H2007

2006 Concentrate cash costs by the largest global companies' mines, ex-works (1)



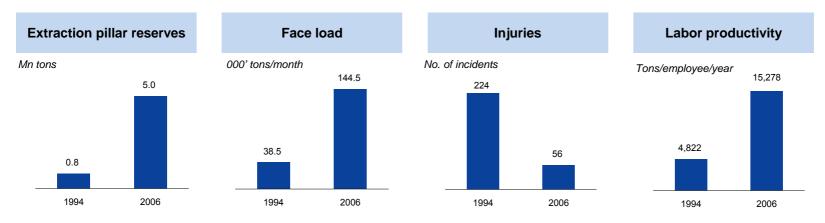
Concentrate cash costs, including mine labour, other onsite and royalty, but excluding freight and port loading.
52 mines owned by the following companies: Westfarmers Limited, BHP Billiton, Mitsui, Mitsubishi Development, Anglo American, Peabody Energy, Xstrata, Sumitomo Corporation, Consol Energy, Walter Industries, Teck Cominco, Fording, Massey Energy, Kuzbassrazrezugol, Raspadskaya, Yakutugol, Yuzhkuzbassugol and others.





Management Achievements

- Optimal and highly efficient operations as evidenced by Raspadskaya Mine example
 - Triple reduction in the number of longwall faces during the period from 1994 through 2006
 - 6-fold increase in extraction pillar reserves in the period from 1994 through 2006
 - Nearly 4-fold growth in face load in the period from 1994 through 2006
 - 3-fold increase in labor productivity rates over 1994-2006
- Care for personnel and business sustainability
 - Enhanced labor safety as proven by 4-fold reduction in work related injuries since 1994
 - No strike record

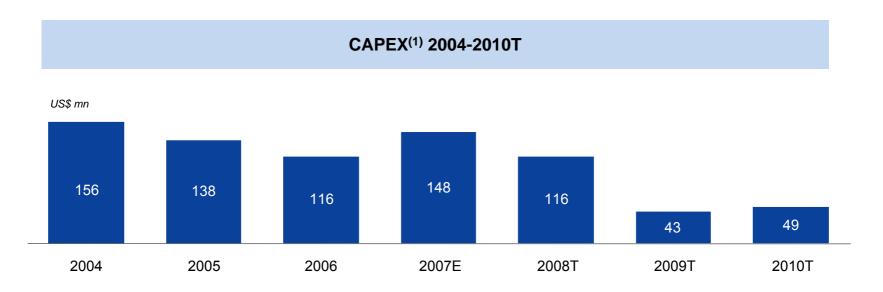


Note: Data only for Raspadskaya Mine for comparison consistency Source: Raspadskaya

Management balances high profitability and return on capital with the minimization of operational risk



- 2004-2010 target capex programme in the amount \$766m is already over 50% complete
- Within 1.5 years the growth component of capex will be invested and it is expected to flatten at the maintenance level of \$40-50m per year from 2009 onwards
- CAPEX in 1H2007 amounted to \$64m, or 43% of the total 2007 budget

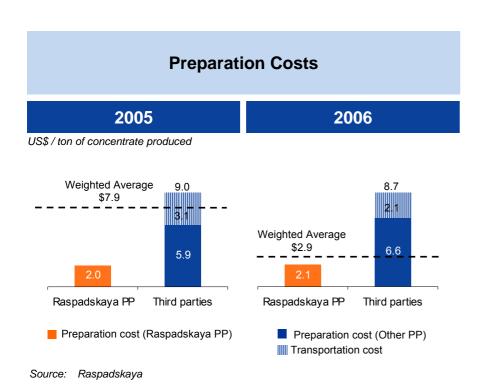


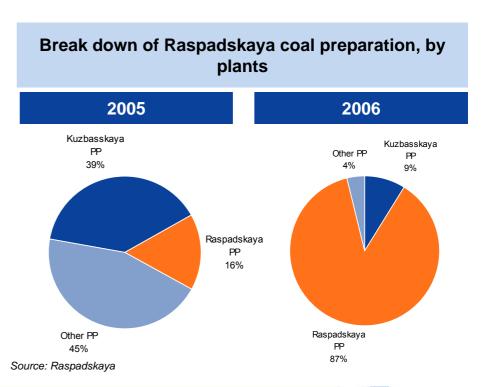
(1) – historical data based on management accounts Source: Raspadskaya



Modern Preparation Plant

- Built in 2 years, launched in Q4 2005
- Current nameplate capacity at 7.5 mtpa
 - Effective capacity at ca. 8.75 mtpa based on 350 days of work
 - Potential to expand to 10.5 mtpa nameplate after the launch of Stage 2, planned for 2008 (construction started in Q4 2006)
- Weighted average coal preparation costs of concentrate decreased from \$7.9/t in 2005 to \$2.9/t in 2006
- Increased share of coal concentrate in total sales
- New environmentally friendly technology implemented: closed-loop water-slurry circuit

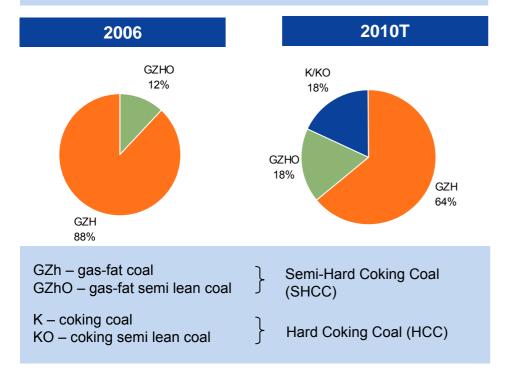




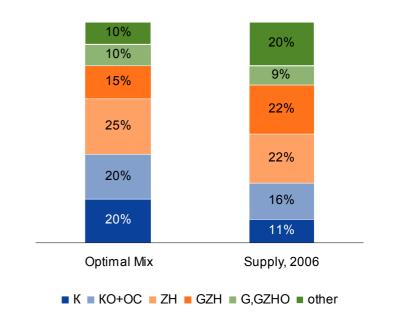


Planned Quality/Mix Upgrade





Supply/Demand mismatch on the Russian coking coal market



Source: Raspadskaya Source: Rosinformugol

- K and KO grades production will allow to add coal concentrate of scarcely available hard grades
- K and KO grades will provide "pulling effect" for our existing core SHCC grades GZh and GZho due to production of more optimal mix



Strong, Long-Standing Customer Relations

- Historically, Raspadskaya has been focused on domestic markets selling 70 80% of its production by volume in Russia
- Coal concentrate sales focused on Russia's largest steel producers:
 - In 1H2007, MMK accounted for 23% of total sales, NLMK -15% and Evraz Group 13%
- Marketing strategy towards long-term supply contracts with the key customers
- Raspadskaya's market share in Ukraine has been historically strong. In 1H2007, Ukraine accounted for 18% of Raspadskaya's sales up from 11% in 1H2006

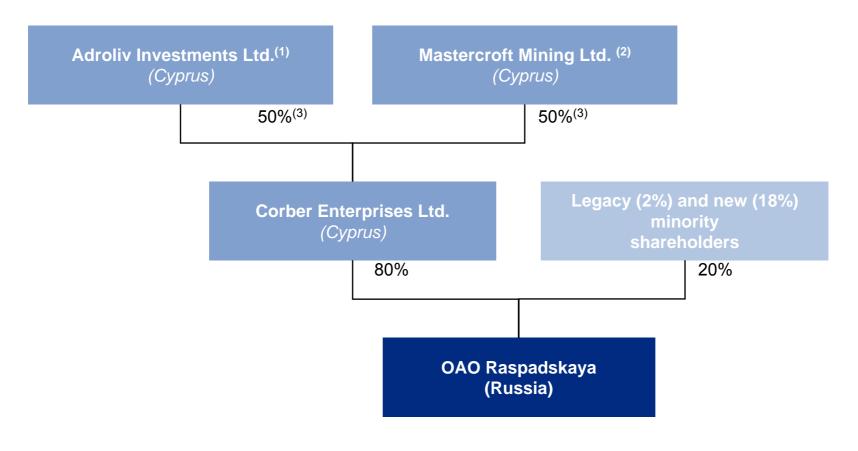
			EVRAZ GROUP		NLMK		UKRAINE	
	2005	2006	2005	2006	2005	2006	2005	2006
Steel Production Volume, mn tons	11.4	12.4	13.9	14.4	8.5	9.1	-	-
Raspadskaya Sales, mn tons ⁽¹⁾	1.59	2.13	1.81	1.32	0.37	1.00 ⁽²⁾	1.49	1.17
as a % of Total ⁽¹⁾	23%	27%	28%	17%	4%	13% ⁽²⁾	21%	15%
Share of Raspadskaya in overall consumption of concentrate	21%	30%	19%	13%	6%	10% ⁽²⁾	-	-

⁽¹⁾ Rounded and calculated for the coal concentrate, raw coal sales converted into concentrate

Source: Raspadskaya, Companies' data

⁽²⁾ Sales to NLMK in 2006 include supplies to Altai-koks

Ownership Structure



Source: Raspadskaya

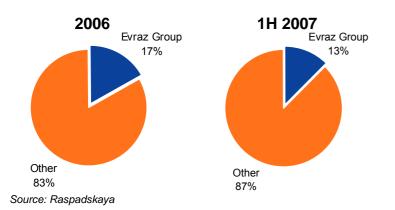
- (1) Adroliv Investments Ltd. is beneficially owned by G. Kozovoy and A. Vagin
- (2) Mastercroft Mining Ltd. is beneficially owed by Evraz Group S.A.
- (3) % of voting shares



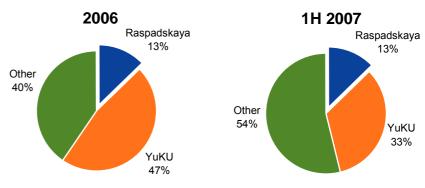
Relationship with Evraz Group

- Shareholders agreement between key shareholders provides for the following:
 - Unanimous adoption of resolutions on major issues
 - Adroliv appoints CEO and First Deputy CEO
 - Transactions effected at arm's length basis
- Long-term partnership
 - Evraz Group accounted for 17% of Raspadskaya total sales volumes in 2006
 - Raspadskaya accounted for 13% total procurement of coal by Evraz Group in 2006
 - Long-term contract for coal products supply
- Evraz Group's share in coal procurement from Raspadskaya will increase in the short term

Raspadskaya coal product sales to Evraz vs. Other



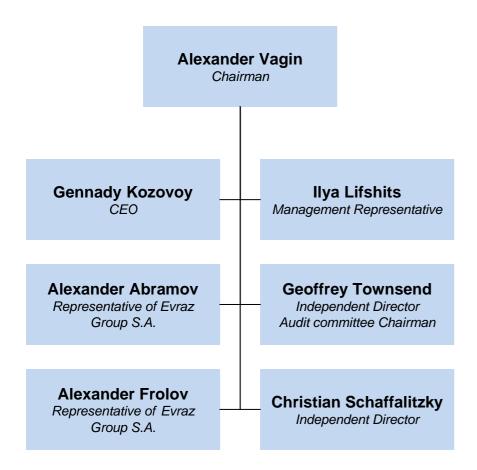
Coal concentrate procurement structure of Evraz





Board of Directors and Corporate Governance

Board of Directors



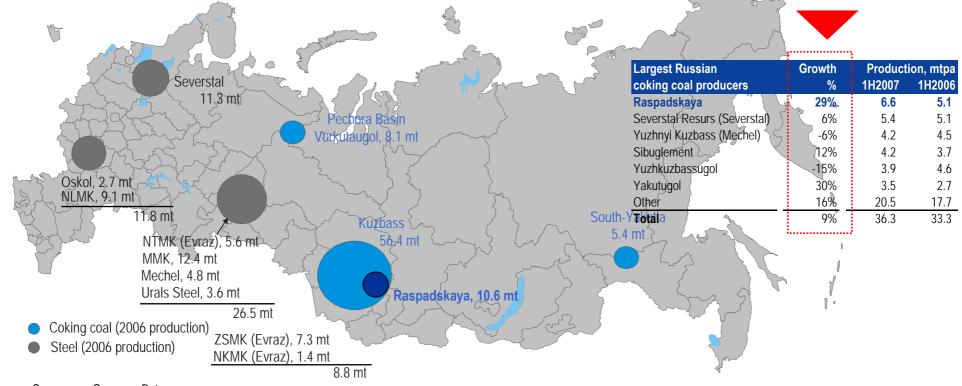
- Sound corporate governance at Raspadskaya
 - Transparent ownership and shareholding structure
 - Full disclosure of corporate information in accordance with the Russian legislation
 - Transactions with related parties effected at arm's length basis
 - Audited IFRS financials since 2003 (Ernst & Young)
- Transition to global corporate governance standards
 - Audit of coal reserves in accordance with JORC Code (IMC)
 - Board of Directors' Audit committee
 - Two independent directors present on the Board
 - Internal Control Committee being formed



Russian Coking Coal Landscape

- Kuznetsk basin accounts for ca. 80% of total coking coal production in Russia which itself has 2nd largest coal reserves in the world
- Raspadskaya is a leading producer in Russia with proximity to core customers and easy access to railway transportation system

Largest Russian coking coal producers	Growth %	Production 2006	on, mtpa 2005
Yuzhkuzbassugol	-18%	10.7	13.0
Raspadskaya	9%	10.6	9.7
Severstal Resurs (Severstal)	2%	10.2	10.0
Yuzhnyi Kuzbass (Mechel)	11%	9.7	8.7
Sibuglement	-1%	8.2	8.3
Yakutugol ()	6%	5.4	5.0
Other	3%	15.5	15.1
Total	1%	70.3	69.9



Source: Company Data

(2) Rosinformugol

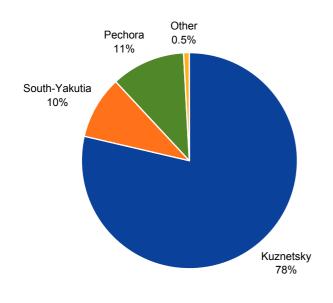
⁽¹⁾ BP Statistical Review of World Energy June 2006



Russian Coking Coal Landscape (cont'd)

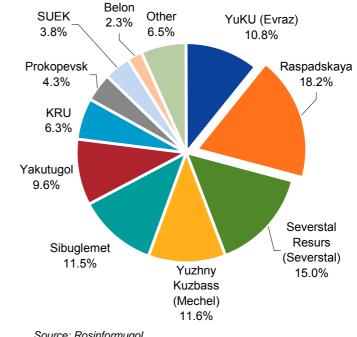
- Top 5 coking coal producers have c.70% of the market
- Russian steel groups control nearly 40% of total coking coal production (Evraz, Severstal Resurs, Yuzhny Kuzbass) but steel makers' track record in coking coal remains patchy
 - Prokopyevsk-Ugol divested by NLMK for \$1 to the local administration
 - Neryungri-Ugol (Denisovskoe field) sold by Evraz Group
 - At the same time, MMK has purchased a strategic minority stake of 10.75% in Belon in October 2007

Russian coking coal production, by location (1H 2007)



Source: Rosinformugol

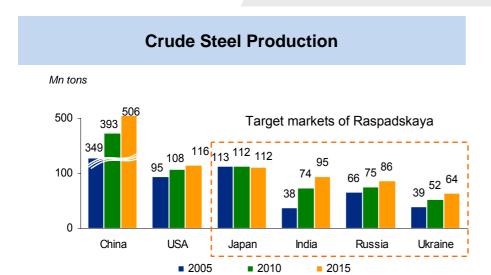
Russian coking coal production, by company (1H 2007)



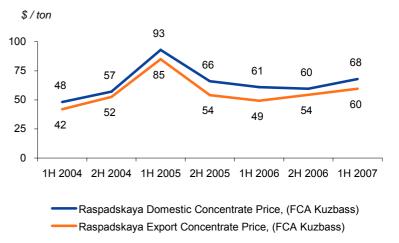
Source: Rosinformugol



Outlook for the Russian Coking Coal Sector



Coking Coal Price Performance



Source: Raspadskaya, Metaltorg

- Source: IISI, McCloskey's Metallurgical Coal Quarterly
- Russian crude steel production is expected to increase by 20% in 2010 compared to 2006, with increase coming both from construction of new electric-arc furnaces (EAF) and new blast furnace (BF) capacity
 - NLMK plans over the course of 2007-2011 to modernize and expand its BF and BOF shops by investing US\$2.4 billion, which should result in 3.4 million tonnes of new capacity, and create demand for additional 2.55 million tonnes of coking coal
- Major expansion projects announced for the next few years (Zhernovskoye-1, Zhernovskoe-3) are unlikely to be fulfilled on time/in-budget keeping domestic supply tight



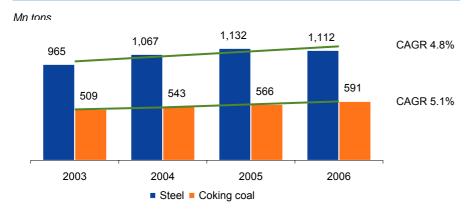
Major trends in the Russian Coking Coal Sector

- Key drivers of the development of the coking coal market include:
 - Continued shortage in hard coals coking K and coking semi-lean (KO+OS) grades
 - Significant volume of investment required both to maintain existing production and to build new capacity
 - Significant lead times to a production launch at green field underground mines (3-4 years to construct a 3 mtpa mine)
 - High disparity in costs and efficiency throughout the industry
 - Trend to go to deeper levels as a result of depletion as well as difficult geological and mining conditions
- Russia's export potential is expected to increase by 7-10 million tonnes by 2010 2.8% to 3.8% of forecast world trade of 250 million–260 million tonnes
- Raspadskaya plans to profit on shortages of hard coking coal and expects to produce 3m tonnes (out of 17m tonnes) of K-KO grades by 2010 as it sees strong demand for these grades from Russian steel producers
- Raspadskaya also plans to increase supplies to Ukraine, Eastern Europe and Asia



Global Steel and Coking Coal

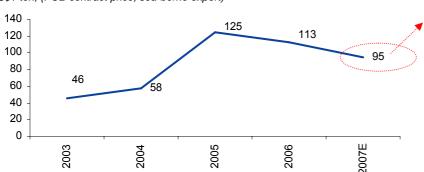
Global steel and coking coal production dynamics



Source: IISI, Rosinformugol, Abare

Hard Coking Coal Price Performance

US\$ / ton. (FOB contract price, sea-borne export)



Source: AME, McCloskey's, Macquarie Research as of 10 Aug 2007

- Demand for coking coal is driven mainly by demand from the blast furnace steel production – almost 70% of the global steel industry
 - Global steel production growth should be bolstered by continued strong investment in BRIC
 - Global steel production is projected to grow to 1.45 billion tons by 2010, 6.3% '06-10E CAGR
 - However, healthy steel demand growth is unlikely to outpace steel capacity growth projected at above 7%'06-10E CAGR
- Global coking coal contract prices peaked in 2005 at US\$125/t (FOB, hard coking coal) and then saw a 10% decline in 2006.
 - 2007 contract levels are US\$95-98/t but current spot prices at \$135-140/t point to a further increase in 2008
- Slow supply response to high prices from Australia and Canada driven by constraints on skilled labour, engineering lead time
- Delays in contract shipments from Australia shall lead to material carry-over shipments at current prices increasing producers desire to maximise 2008 price increases





Increase scale

- Grow production volumes
- Increase market share in Ukraine and Eastern Europe, enter Asian markets
- Grow reserves through new licenses and resource reclassification
- Explore growth opportunities through selective, value-enhancing acquisitions

Strengthen domestic market position

- Continue to be a supplier of choice through reliability and product consistency
- Secure long-term contracts with existing customers
- Capitalise on scarcity of K-grade coal (hard coking coal), increase quality of coal concentrate

Maintain financial discipline

- Maintain cost leadership
- Focus on high rate of return projects
- Adhere to prudent capital structure
- Consistently pay dividends to shareholders

Corporate governance and social responsibility

- Maintain strong corporate governance standards
- Recruit and retain highly qualified staff
- Keep focus on sustainability (health, safety and environment)



Financial Statements – Key Highlights

	Pro-forma (US\$ m)	Consolidated (US\$ m)		
	1H 2006A	1H 2006A	1H 2007A	
Revenue	218	222	339	
Growth, %	NM	NM	55%	
EBITDA	200	125	200	
Margin, %	55%	56%	59%	
EBIT	76	60	138	
Margin, %	35%	27%	41%	
Net Income	51	40	92	
Margin, %	23%	18%	27%	
Balance sheet				
Total assets		1,439	1,583	
Total debt	Not compiled	108	356	
Net debt		46	287	
Shareholders' equity		770	904	
Cash flow statement				
Cash flow from operating activities		95	122	
Cash flow from investment activities	Not compiled	(8)	(61)	
Cash flow from financing activities		(45)	(55)	

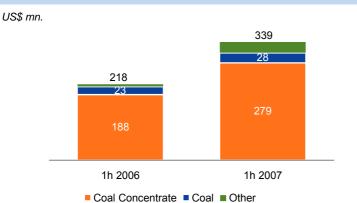
- Pro-forma financials include financial results of MUK-96 and Razrez Raspadsky as if they were purchased on 1 Jan. 2006
- Consolidated financials include financial results of MUK-96 and Razrez Raspadsky starting from 1 June 2006, when the assets were indeed acquired and recognised by the auditors
- However, only pro-forma 1H2006 and Consolidated 1H2007 represent operationally comparable periods

Source: Raspadskaya

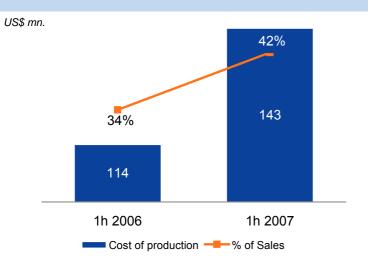


Revenue and Cost Structure

Revenue structure, by product

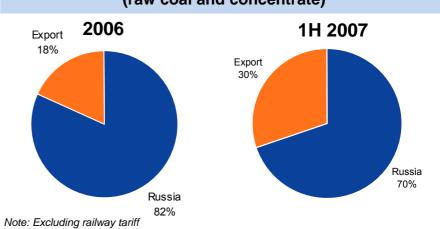


Cost dynamics

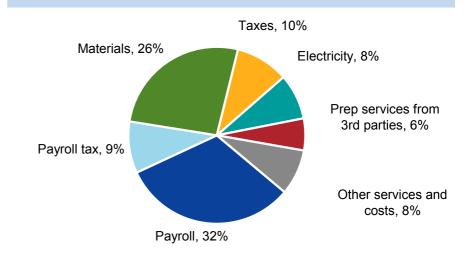


Source: Raspadskaya

Sale of goods structure, by geography (raw coal and concentrate)



Cash cost structure (1H 2007)

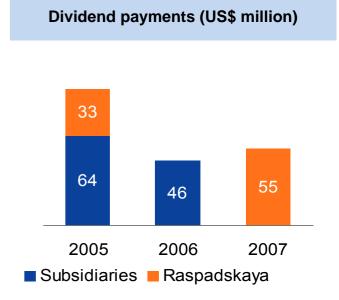


Source: Raspadskaya



Financial Policies

- Company's internal financial policies are as follows:
 - ✓ Net Debt/EBITDA of 1.5x (on a standalone basis)
 - ✓ Dividend pay out ratio in the range of 25% 50% of IFRS net income
 - We will maintain bank facilities or cash balance that cover our working capital requirements
- Board of Directors approved target payout ratio of at least 25% of IFRS net income, subject to future cash flows and investments
- Total dividend payments in 2005-2006 amounted to US\$143mn
- Dividend payout of 1.94 RUR per share for 2006 (ca. US\$58m, out of which US\$23m have been paid)
- Net debt was US\$287m as of 30 June 2007 compared with US\$310m as of 31 Dec 2006



- On the upside, over 50% of CAPEX programme is now complete and substantial volume growth realised providing the Company with a significant advantage in an operationally leveraged business
- As downside risk, Raspadskaya recognizes its exposure to coking coal prices and intends to pursue a conservative financial policy to compensate





3Q 2007 TRADING UPDATE		3Q 2007	3Q 2006	± % 3Q07 / 3Q06	± % 3Q07 / 2Q07	2Q 2007
ROM						
Raspadskaya Mine	' 000 t	2 255	1 754	29%	9%	2 062
Razrez Raspadsky	' 000 t	825	428	93%	11%	743
MUK-96	' 000 t	604	345	75%	14%	531
ROM total	' 000 t	3 684	2 528	46%	10%	3 335
SALES					,	
Concentrate - Domestic	'000 t	1 655	1 132	46%	21%	1 370
Concentrate - Export	'000 t	621	408	52%	-22%	801
Total sales of concentrate	' 000 t	2 277	1 540	48%	5%	2 171
Raw coal - Domestic	' 000 t	579	500	16%	83%	316
Raw coal - Export	'000 t	0	63	NA	NA	0
Total sales of raw coal	' 000 t	579	563	3%	83%	316
Weighted-average prices *		,				
Concentrate - Domestic	US\$ / t	73,4	59,1	24%	3%	71,1
Concentrate - Export	US\$ / t	66,4	50,4	32%	13%	58,6
Weighted-average price of concentrate	US\$ / t	71,5	56,8	26%	8%	66,5
Raw coal - Domestic	US\$ / t	40,4	30,9	31%	18%	34,2
Raw coal - Export	US\$ / t	0	28,1	NA	NA	0
Weighted-average price of raw coal	US\$ / t	40,4	30,6	32%	18%	34,2

Record monthly production level of 1,335.9 thousand tonnes achieved in September

- On track to exceed 13 million tonnes production target for the entire 2007
- Growth in domestic concentrate sales as result of sharp demand increase on part of the Russian steel makers
- Spot prices reaching now above \$100 per tonne of concentrate

Note: Results in accordance with the Russian accounting standards may differ from the IFRS results.

^{*} FCA Mezhdurechensk



Oleg Kuzakov

Deputy General Director,
Head of Capital Markets and Investor Relations

Tel: +7 (495) 147 1517

Mob: +7 (915) 298 0638

kuzakov@raspadskaya.ru