Investor Meetings, May 2007

Rostelecom Investor Presentation



www.rt.ru





Certain statements in this presentation are forward-looking statements within the meaning of the U.S. federal securities laws and are intended to be covered by the safe harbors created thereby.

Those forward-looking statements include, but are not limited to:

• Management's assessment of the Company's future operating and financial results as well as forecasts of the present value of future cash flows and related factors;

- the Company's anticipated capital expenditures and plans to construct and modernize its network;
- the Company's expectations as to the growth in demand for its services, plans relating to the expansion of the range of its services and their pricing;
- the Company's plans with respect to improving its corporate governance practices;
- the Company's expectations as to its position in the telecommunications market and the development of the market segments within which the Company operates;
- · economic outlook and industry trends;
- the Company's expectations as to the regulation of the Russian telecommunications industry and assessment of impact of regulatory initiatives on the Company's activity;
- · other statements regarding matters that are not historical facts.

Such forward-looking statements are subject to risks, uncertainties and other factors, which could cause actual results to differ materially from those expressed or implied by these forward-looking statements. These risks, uncertainties and other factors include:

- risks relating to changes in political, economic and social conditions in Russia as well as changes in global economic conditions;
- risks relating to Russian legislation, regulation and taxation, including laws, regulations, decrees and decisions governing the Russian telecommunications industry, securities industry as well as currency and exchange controls relating to Russian entities and their official interpretation by regulatory bodies;

• risks relating to the Company, including the achievement of the anticipated results, levels of profitability and growth, ability to create and meet demand for the Company's services including their promotions, and the ability of the Company to remain competitive in a liberalized telecommunications market;

 technological risks associated with the functioning and development of the telecommunications infrastructure, technological innovations as well as the convergence of technologies;

• other risks and uncertainties. For a more detailed discussion of these and other factors, see the Company's Annual Report on Form 20-F for its most recently completed fiscal year and the Company's other public filings with The U.S. Securities and Exchange Commission.

Many of these factors are beyond the Company's ability to control or predict. Given these and other uncertainties, readers are cautioned not to place undue reliance on any of the forward-looking statements contained herein or otherwise. The Company does not undertake any obligation to release publicly any revisions to these forward-looking statements (which are made as of the date hereof) to reflect events or circumstances after the date

hereof or to reflect the occurrence of unanticipated events, except as may be required under applicable laws.



Rostelecom at a Glance

_	Key Facts	Revenue Breakdown
✓	Rostelecom owns and operates nationwide digital trunk network	
~	In all Russian regions Rostelecom provides fixed-line DLD and ILD services to end-customers	Revenue breakdown by service*
~	Rostelecom acts as a "carriers' carrier" in the Russian market, interconnecting local public operators' networks into a single national network	Other Incoming 18% ILD 7% DLD 53%
~	51% of voting shares owned by the state controlled holding company Svyazinvest	Outgoing ILD
✓	Shares traded on NYSE, LSE, FWB, RTS, MICEX	22%
~	Market capitalization: USD 7.40 billion	



Nationwide Network Underpins Rostelecom's Competitive Market Position

Developed trunk network underlies the Company's competitive advantages

Most extensive and sophisticated network infrastructure among Russian operators

- ✓ almost 150,000 km in length
- ✓ points of presence across entire Russian Federation
- ✓ points of presence in London, Stockholm, Frankfurt, Helsinki, New York and Hong Kong
- ✓ 95% digitalized in channel-kilometers
- ✓ 100% digitalized in switching capacity

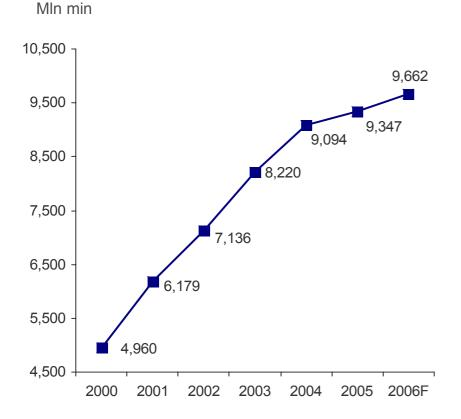


Rostelecom has built the most advantageous technological position for providing long-distance services under the new regulatory requirements

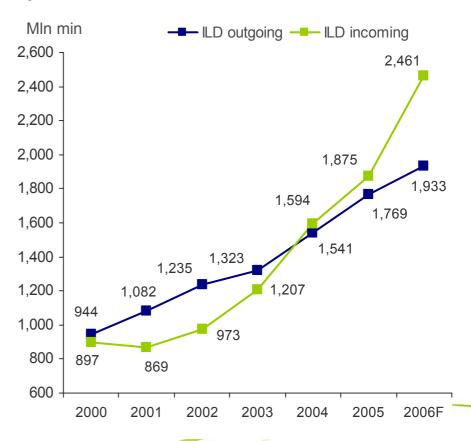


Continued Traffic Growth on Rostelecom's Network

Rostelecom's domestic long-distance (DLD) traffic dynamics



Rostelecom's international long-distance (ILD) traffic dynamics



 \checkmark DLD traffic growth of 2-5% p.a.

 Incoming ILD traffic growth at 15-20% p.a., outgoing ILD – at 10-15% p.a.

Change in Rostelecom's Market Status: Getting Direct Access to End-Users throughout Russia

	Rostelecom's market presence until 2006: primarily wholesale operator Rostelecom's market presence from 2006: major Russian LD retail operator		
End-users market	 Provider of DLD and ILD services to Moscow subscribers only Provider of channel capacity to Russian corporate clients Provider of channel capacity to Russian Provider of channel capacity to Russian 		
Russian operators' market	 Primarily provider of DLD and outgoing ILD traffic transit service to operators Provider of channel capacity to operators Provider of traffic transit services 		
International operators' market	Provider of incoming ILD traffic transit and termination, non-switched international traffic transit services and channel capacity		
Other markets	Provider of intelligent network services, customer equipment servicing (third party telecom equipment & facilities support and maintenance) etc.		



Evolving Rostelecom's Business Model to Seize Opportunities in Liberalized Market Environment

	Until 2006 – primarily wholesale LD operator	From 2006 – primarily retail LD operator
Main contributor to top-line	LD traffic transit services to operators	LD calls provision to subscribers of local network operators
Revenue recognition	Transit and termination rate from operators The whole amount of end-user tariff in	The whole amount of end-user tariff across Russia Transit and termination rate from operators
	Moscow	
Billing and	 B2B (in-house) 	• B2B (in-house)
customer service	 B2C in Moscow (in-house) 	B2C in Moscow (in-house)
		B2C (outsourced in regions)

New interaction system – expanded customer base and change in revenue split

New Interaction System Effects on Rostelecom's Profit & Loss Statement

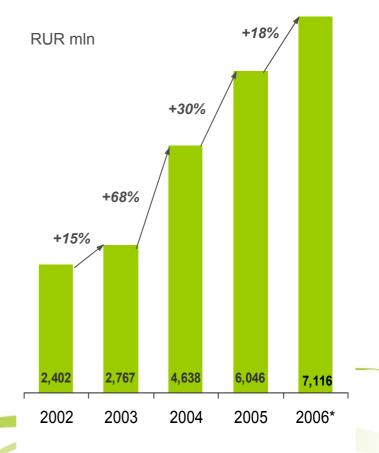


- Rostelecom recognizes as revenue the total amount of the enduser tariff
- Changes in revenue composition: decrease in revenues from local operators and increase in revenues from subscribers
 - Rostelecom's payments to local operators increase:
 - initiation charge
 - termination charge paid for incoming ILD traffic termination
 - additional service charges to local operators
- ✓ Additional tax expense in the form of the Universal Service Fund tax (1.2% of revenues, collected from subscribers for LD services)
- ✓ Negative effect on EBITDA (OIBDA) margin

Operators' Market: Increase in Revenue from Leased Line Services Driven by Booming Demand

Strong growth in demand and competitive prices boost revenues from leased line services





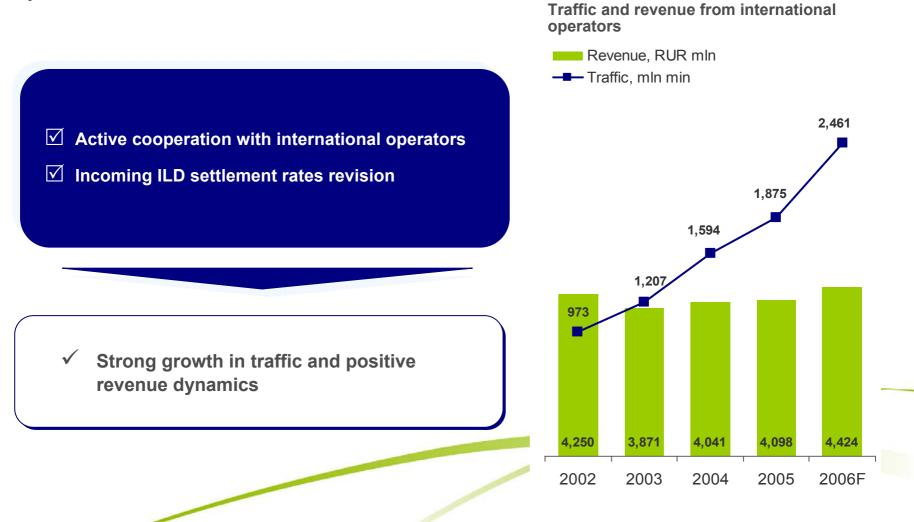
Revenue from leased line services

* In accordance with 2006 FY RAS results

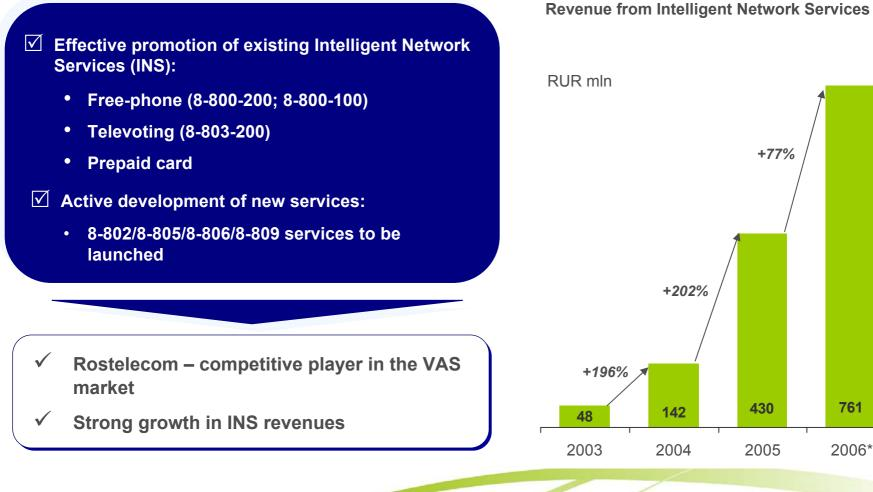


International Market: Stable Revenues on the Back of Healthy Traffic Growth

Strong relationships with international operators underpin Rostelecom's leading position in the international market



Value Added Services: Enhancing Competitiveness by Catering to Corporate Customers' New Needs



* In accordance with 2006 FY RAS results



Entry into Europe–Asia Transit Market Will Strengthen Competitive Potential in the Medium Term



Opportunities

Europe-Asia traffic is expected to continue its 20 to 30% annual growth trend

Existing undersea lines of competitors will not be able to accommodate growing capacity needs

Competitors' undersea lines have certain drawbacks, including limited capacity, large length, poor quality & reliability

Rostelecom strengths

Rostelecom's high-technology terrestrial countrywide network represents the shortest traffic transit route between Europe and Asia

We offer better quality and reliability of routing along with competitive pricing

Flexible solutions to meet our customers' needs protocol insensitive technology enables to carry any combination of voice, data, video and IP applications

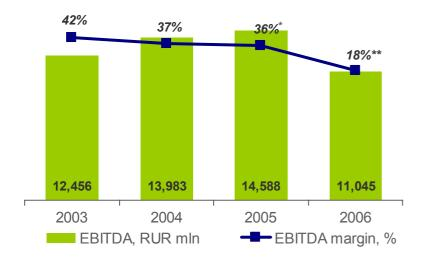
Great potential for further development of TEA:

 Capacity expansion of Rostelecom's network to Chinese border underway



Stable Dividend Payments despite Impact of the New Interaction System

EBITDA and EBITDA margin



*Decline in EBITDA margin is due to the introduction of the new settlement system for DLD traffic transit in August 2003

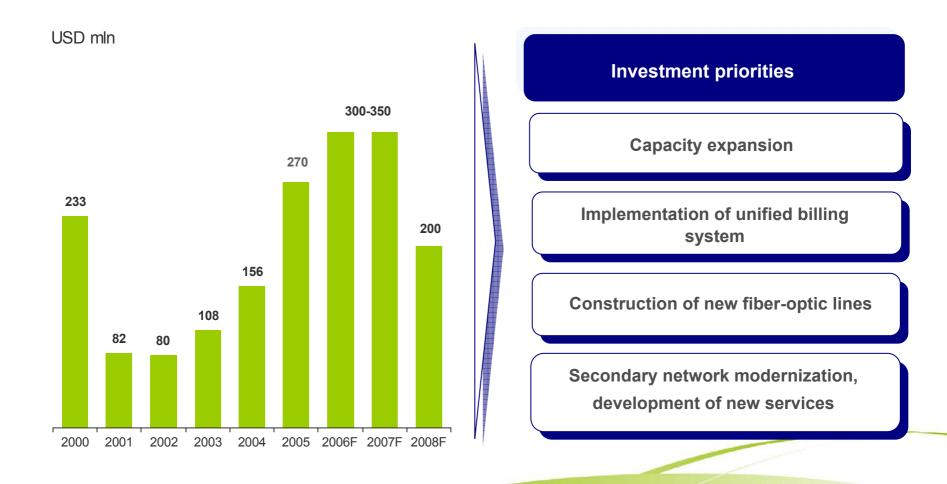
Decline in EBITDA margin is due to the transition to the new system of interaction with Russian operators and subscribers effective from January 1, 2006 **Dividends, USD million



*As recommended by the BOD



Capital Expenditure Program to Enhance Rostelecom's Competitive Advantages



Today's Priorities Focus on Competitive Strength and Efficiency

Traditional LD voice transit services to end-users

Advanced technological solutions for corporate clients

Operators market

Further operational efficiency enhancement

- Further growth in traffic in the Russian market through active marketing efforts
- Strengthening competitive position in Moscow
- Active promotion and launch of new intelligent network services, IP VPN and Internet services
- Expansion of multi-service network
- Active promotion of Europe-Asia transit services and mobile operators' traffic transit services
- ✓ Strengthening leadership in the international market
- Further trunk network modernization and expansion
- Disposal of underperforming and non-core assets
- Business processes and organizational structure optimization

Management's key goal – to secure Rostelecom's leading position in the liberalized market

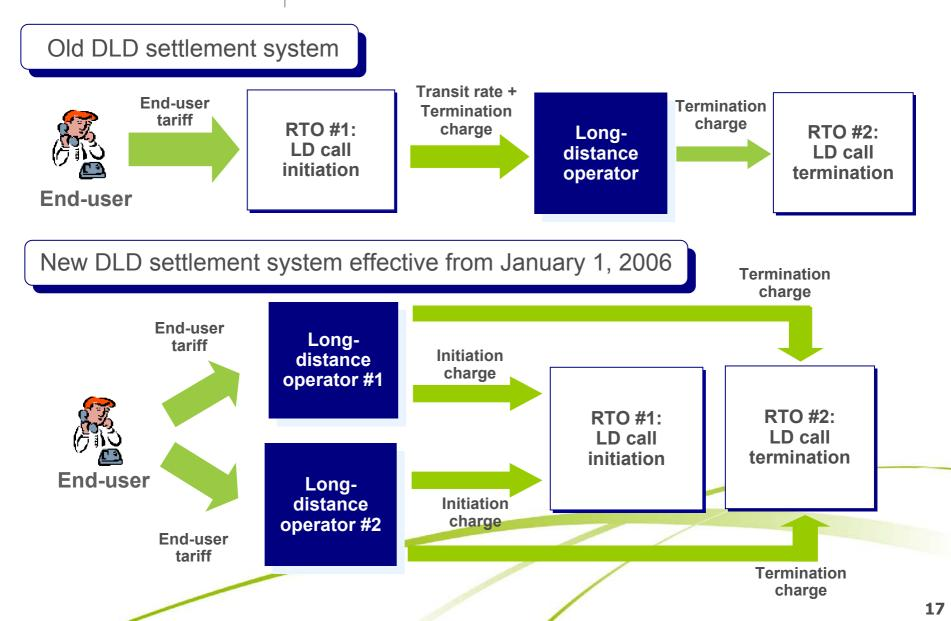


ΑΡΡΕΝΟΙΧ





Main Effect of the New Interaction System – Direct Revenue Recognition from End-Users





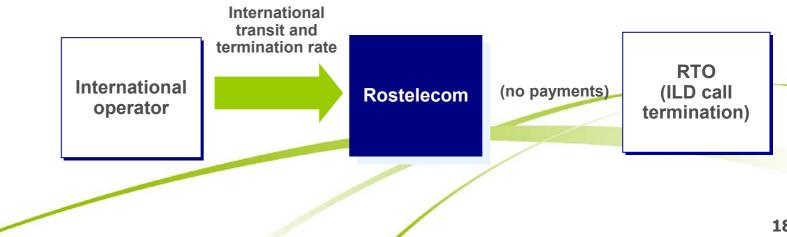
On January 1, 2006 Rostelecom Started Operating Under the New ILD Settlement System

Old settlement system

International LD services to Russian end-users



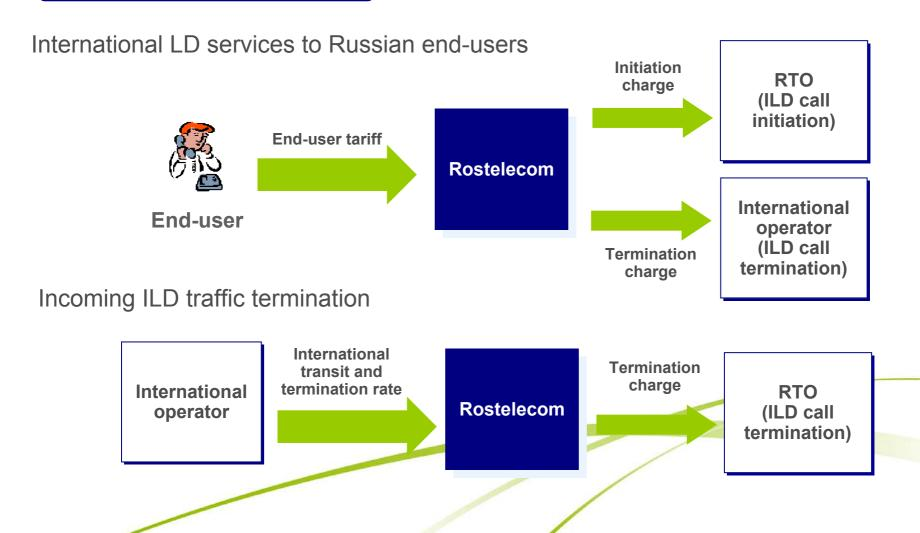
Incoming ILD traffic termination





On January 1, 2006 Rostelecom Started Operating Under the New ILD Settlement System

New settlement system





2005 FY IFRS Financial Highlights

RUR min	2005	2004	Change, %
Local operators	25,227	22,648	11.4
Subscribers	8,955	8,740	2.5
Foreign operators	4,706	4,560	3.2
Other	2,067	1,370	50.9
Total revenue	40,955	37,318	9.7
Operating expenses before depreciation, loss on disposal of PP&E and impairment of PP&E and goodwill	(27,093)	(24,598)	10.1
OIBDA	13,862	12,720	9.0
Depreciation	(7,136)	(7,498)	-4.8
Loss on sale of property, plant end equipment Impairment of property, plant and equipment and goodwill	(1,356) (4,970)	(217)	524.9 n.a.
Total operating expenses	(40,555)	(32,313)	25.5
Operating profit Operating profit excluding loss from impairment of PP&E and goodwill	400 5,370	5,005 5,005	-92.0 7.3
Gain from associates	169	(25.0)	n.a.
Net result from financial activities	1,104	639	72.8
Profit before tax Income before tax excluding loss from impairment of PP&E and goodwill	1,673 6,643	5,619 5,619	-70.2 18.2
Income tax expense	(695)	(1,353)	-48.6
Net profit Net profit excluding loss from impairment of PP&E and goodwill	978 4,755	4,266 4,266	-77.1 11.5



Condensed Consolidated Balance Sheet

RUR mln	Dec. 31, 2005	Dec. 31, 2004	Change, %
Non-current assets	44,315	48,788	-9.2
Current assets	21,002	15,632	34.4
Accounts receivable, net	5,232	5,375	-2.7
Short-term investments	12,238	8,150	50.2
Cash and cash equivalents	2,398	1,255	91.1
Total assets	65,317	64,420	1.4
Total equity	49,697	50,838	-2.2
Non-current liabilities	8,150	7,424	9.8
Interest bearing loans, net of current portion	3,232	777	316.0
Deferred tax liability	4,171	5,954	-29.9
Current liabilities	7,470	6,158	21.3
Accounts payable, provisions and accrued expenses	4,056	3,191	27.1
Current portion of interest bearing loans	851	1,107	-23.1
Total liabilities	15,620	13,582	15.0
Total equity and liabilities	65,317	64,420	1.4

3mo 2007 RAS Operating and Financial Results

3mo 2007	3mo 2006	Change, %
2,492	2,417	3.1
463	452	2.5
663	523	26.7
15,206	14,585	4.3
(12,222)	(12,285)	-0.5
(927)	(769)	20.5
3,911	3,070	27.4
25.7	21.0	n.a.
2,984	2,301	29.7
903	396*	128.3
848	368	130.5
3,887	2,696**	44.2
(988)	(641)	54.1
2,899	2,055	41.1
	2,492 463 663 15,206 (12,222) (927) 3,911 25.7 2,984 903 848 3,887 (988)	2,4922,41746345266352315,20614,585(12,222)(12,285)(927)(769)3,9113,07025.721.02,9842,301903396*8483683,8872,696**(988)(641)

* To ensure comparability of data for Q1 2006 and Q1 2007, other operating revenues and expenses, other non-operating revenues and expenses as well as extraordinary items for Q1 2006 are included in the results from other activities. **Q1 2006 profit before tax has been restated due to inclusion of extraordinary gains into other income and expenses as

required by changes in the Russian accounting legislation.



Rostelecom - Investment Profile

• Listings:

NYSE, RTS, MICEX

• Free float:

62% (49% ORD and 100% PREF)

Market capitalization:

USD 7.40 bn

Recent stock price (10/05/2007):

ORD: USD 9.08 (52 WK HI/LO: USD 10.06 / 2.89) PREF: USD 3.21 (52 WK HI/LO: USD 3.80 / 1.81) ADR: USD 54.13 (52 WK HI/LO: USD 59.99 / 17.52)

2006 Dividend yield (as recommended by the BOD)

0.7% (ORD) / 3.2% (PREF)

Dividend policy

PREF: 10% of the full financial year net profit under RAS

ORD: recommended by the Board of Directors

- ✓ "BB-" credit rating from S&P, outlook stable
- ✓ Corporate Governance Code and Code of Ethics in place
- ✓ IFRS reporting



Contact Information

Investor & Public Relations

Anton Klimenko Director Tel. + 7 499 973 9920 Fax + 7 499 973 9977 E-mail: Klimenko@rt.ru

Company Headquarters

14, 1st Tverskaya-Yamskaya Street Moscow, 125047 Russia Tel. + 7 499 972 8283 Fax + 7 499 972 8222 E-mail: rostelecom@hq.rt.ru

www.rt.ru/en

Corporate Secretary

Olga Mokhoreva

Tel. + 7 499 973 9940 Fax + 7 499 972 8222 E-mail: Mokhoreva@rt.ru

ADR Program Administration

JPMorgan Tel. + 1 800 428 4237 (Free Phone in the US) Tel. + 1 781 575 4328 E-mail: adr@jpmorgan.com

www.adr.com